



Exteriors are visually lifted into a class of their own with thicker gauge, harder, one-piece high gloss aluminium sidewalls. Tanganica medium walnut coloured woodgrain with matt nickel contrast mouldings give interiors a contemporary look.

Note: Interior pictures show optional microwave oven





Quality with Style

Swift Caravans

Dunswell Road, Cottingham, East Yorkshire HU16 4JX. Tel: 01482 847332 Fax: 01482 841042 email: enquiry@swiftleisure.co.uk

website: www.swiftcaravans.co.uk

A MEMBER OF THE SWIFT GROUP

This brochure does not constitute an offer by Swift Group Limited (Swift). Swift reserves the right to alter specifications and prices at any time as materials and conditions demand. Distributors and dealers sell Swift products on their own account and not as agents of Swift. Accordingly, they have no authority to bind Swift or to make any representation or undertaking whatsoever on behalf of Swift.

TOURING CARAVAN MODEL YEAR

The model year runs from 1st September to 31st August. For example, the earliest a 2007 model would be registered under the Caravan Registration Identification Scheme (CRIS) is 1st September 2006.

All props are for photographic purposes only and are not included in the specification

Issued September 2006

Cars courtesy of Volvo Cars UK Limited

Quality with Style



Charisma



Charisma

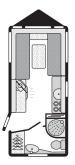
Swift's popular Charisma has undergone a complete overhaul to offer best-in-class specification at a very competitive price. The new 555 model goes to 7'6" wide to make the most of its award winning fixed bed layout.

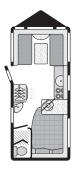


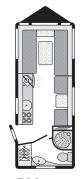


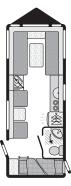


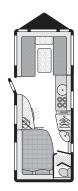
Charisma specification




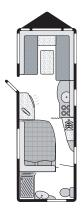












MODEL	230	535	560	570	555	590	620
Berths	2	4	4	6	4	6	4
Number of Axles	1	1	1	1	1	2	2
Internal Length (at bed box height)	4.67m/15'4"	4.74m/15'7"	5.23m/17'2"	5.50m/18'1"	5.50m/18'1"	6.27m/20'7"	6.27m/20'7"
Maximum internal headroom	1.95m/6'5"	1.95m/6'5"	1.95m/6'5"	1.95m/6'5"	1.95m/6'5"	1.95m/6'5"	1.95m/6'5"
Overall Width	2.23m/7'4"	2.23m/7'4"	2.23m/7'4"	2.23m/7'4"	2.29m/7'6"	2.23m/7'4"	2.29m/7'6"
Overall Height (including TV aerial)	2.70m/8'10"	2.70m/8'10"	2.70m/8'10"	2.70m/8'10"	2.70m/8'10"	2.70m/8'10"	2.70m/8'10"
Overall Length	6.35m/20'10"	6.42m/21'1"	6.91m/22'8"	7.18m/23'7"	7.18m/23'7"	7.95m/26'1"	7.95m/26'1"
Mass in Running Order (including tolerance)	1106kg/21.8cwt	1090kg/21.5cwt	1200kg/23.6cwt	1252kg/24.6cwt	1242kg/24.4cwt	1395kg/27.5cwt	TBA
Essential Habitation Equipment Payload	68kg/1.3cwt	68kg/1.3cwt	68kg/1.3cwt	68kg/1.3cwt	68kg/1.3cwt	68kg/1.3cwt	68kg/1.3cwt
Personal Effects Payload	104kg/2.0cwt	125kg/2.5cwt	130kg/2.6cwt	153kg/3.0cwt	133kg/2.6cwt	160kg/3.1cwt	140kg/2.8cwt
Optional Equipment Payload	17kg/0.3cwt	17kg/0.3cwt	17kg/0.3cwt	17kg/0.3cwt	17kg/0.3cwt	17kg/0.3cwt	17kg/0.3cwt
Maximum Technical Permissible Laden Mass	1295kg/25.4cwt	1300kg/25.6cwt	1415kg/27.8cwt	1490kg/29.2cwt	1460kg/28.6cwt	1640kg/32.2cwt	TBA
Awning A/A Dimension [†]	8.88m/29'2"	8.95m/29'4"	9.44m/31'0"	9.71m/31'10"	9.71m/31'10"	10.48m/34'5"	10.48m/34'5"
Tyre Size	195/70 r14 96	195/70 r14 96	175 r14 99	175 r14 99	175 r14 99	175/65 r14 82	TBA

BED SIZES

Front Double ⁺⁺	208cm x 180cm/6'10" x 5'11" 208cm x 134cm/6'10" x 4'	5" 208cm x 180cm/6'10" x 5'11"	208cm x 180cm/6'10" x 5'11"	213cm x 159cm/7'0" x 5'3"	208cm x 180cm/6'10" x 5'11"	213cm x 167cm/7'0" x 5'6"
or One Single	180cm x 72cm/5'11" x 2'4"	190cm x 72cm/6'3" x 2'4"	180cm x 72cm/5'11" x 2'4"	167cm x 72cm/5'6" x 2'4"	180cm x 72cm/5'11" x 2'4"	167cm x 72cm/5'6" x 2'4"
and One Single	190cm x 72cm/6'3" x 2'4"	180cm x 72cm/5'11" x 2'4"	180cm x 72cm/5'11" x 2'4"	159cm x 72cm/5'3" x 2'4"	190cm x 72cm/6'3" x 2'4"	190cm x 72cm/6'3" x 2'4"
Rear Double	188cm x 138cm/6'2" x 4'6	п		192cm x 138cm/6'4" x 4'6"		190cm x 137cm/6'3" x 4'6"
Side Single (offside)		180cm x 70cm/5'11" x 2'4"				
Side Single (nearside)			180cm x 70cm/5'11" x 2'4"		180cm x 70cm/5'11" x 2'4"	
Side Bunk		178cm x 59cm/5'10" x 1'11"	178cm x 59cm/5'10" x 1'11"		178cm x 59cm/5'10" x 1'11"	
Rear Fixed Lower Bunk			180cm x 62cm/5'11" x 2'1"			
Rear Fixed Upper Bunk			184cm x 60cm/6'0" x 2'0"			
Side Fixed Lower Bunk					180cm x 56cm/5'11" x 1'10"	
Side Fixed Upper Bunk					180cm v 58cm/5'11" v 1'11"	

- † Note on awning sizes: Due to the varying awning designs and sizes the awning sizes given are approximate only. Specific awning sizes must be confirmed by your dealer or the awning manufacturer prior to purchase. ++ Double bed size is quoted with wrap round seating.

Features

BODY AND EXTERIOR EQUIPMENT

- NEW overall body width 2.23m / 7'4" or 2.29m / 7'6" (see specific table)
- AL-KO galvanised steel chassis with Euro-Axle
- AL-KO Euro overrun device with
- two-way assisted handbrake AL-KO AKS 3004 Stabiliser
- · Hitch and A-frame cover with
- plua tidies
- 14" Alloy wheels
- Spare wheel (steel) and underslung carrier
- Moulded front panel with three opening windows and door with gas struts
- Moulded rear panel with rear light clusters and high-level brake light
- NEW one-piece, high gloss, thick gauge aluminium sidewalls
- Heki large tilting panoramic roof window with flynet and blind
- NEW fully double-glazed opening windows (no single-glazed cold areas) with silver finished edges

- NEW exterior two-part door with interior moulded liner, window, blind
- Exterior access battery box with mains electric inlet (battery not included)
- Flush fitting awning light
- Fixing points for rear-mounted cycle rack
- 25mm 'sandwich' sidewalls with HD polystyrene insulation core
- 32mm semi-'sandwich' roof with
- HD polystyrene insulation core 44mm 'sandwich' floor with Styrofoam insulation core
- LIVING AREA
- NEW 'Tanganica'
- medium walnut woodgrain
- NEW solid ash worktop edges
- Large upper lockers with spaceframe construction
- Seat bases with spaceframe construction, full front access and space for larger items

- Fixed beds with aluminium frames to maximise strength and storage space
- Hinged seat and bed tops supported in open position for easy access
- Mattresses and seat cushions supported by beech slats for
- Sprung interior mattresses, seat and
- backrest cushions
- Seat and backrest ventilation boards
- Long front beds 1900mm (6'3") (model specific)
- Chest of drawers with occasional table (except 535)
- Free-standing table with dedicated storage location
- 2 x scatter cushions
- 2 x bolster cushions Twin curtain track for improved hanging and ease of use
- Removable carpets over woodblock effect vinyl flooring
- Analogue clock

KITCHEN

- NEW microwave oven locker (optional built-in microwave oven)
- 107 litre fridge with curved door, electronic ignition and single energy and temperature controls
- Recessed stainless steel bowl
- Removable drainer with dedicated storage
- Food grade nylon chopping board with dedicated storage
- Chrome finish brass pillar tap with long spout
- Stoves thermostatic oven and separate grill
- Stoves dual fuel hob with 800W electric hotplate and 3 gas burners with electronic ignition and flame failure protection
- Glass hob lid with safety cut-out feature
- Moulded cutlery drawer on smooth steel runners

WASHROOM

- Washbasin and mirror-wall pivot to create dry area for toilet, washbasin, mirror, towels etc and area for showering in 570
- Shower cubicles in the 230, 560 & 590
- Shower separated by bi-fold doors in the 535 & 555
- Thetford cassette toilet with independent tank and manual flush
- NEW chrome finish brass shower and washbasin mixer taps
- Multi-directional rooflight

FITTINGS AND EQUIPMENT

- NEW Omnivent extractor fan and
- Cassette flyscreens and blinds on all windows
- Full height door flyscreen
- **NEW** multi-directional clear rooflight with flyscreen and blind

- Gas regulator for Propane and Butane mounted on front bulkhead
- Isolation taps for gas appliances Smoke alarm
- Entrance step
- Removable entrance mat
- Domestic style cabinet hinges

HEATING AND PLUMBING

- Dual fuel gas and 800W mains electric storage water heater
- Dual fuel 3kW gas and 2kW electric space heater
- Blown air system ducted to living, sleeping and washroom areas
- Areas under seats and beds warmed by blown air system
- Grade 2 classification for heating and thermal insulation
- Inboard semi-rigid fresh water pipes NEW in-board water pump with self
- priming and pressure regulating
- Large bore underslung rigid waste pipes

ELECTRICAL

- Fully protected mains electric system
- with two 230V sockets **NEW** 18 Amp switchmode charger/transformer
- 12V control panel with battery state meter, car/caravan battery switch and water pump switch
- Solar panel connection provision
- NEW Status 530 directional TV/FM aerial and booster
- NEW radio/CD housing, aerial, speakers and wiring (Radio/CD/MP3 player optional)
- TV station with 230V, 12V and coax aerial sockets
- NEW 230V mains lights over front seating
- Halogen ceiling lights in living and washroom areas
- Halogen adjustable downlights in lounge/sleeping areas
- NEW fluorescent light in kitchen
- 25 metre mains hook-up cable

SAFETY AND SECURITY

- CRiS identity number etched to
- windows and caravan chassis Concealed security data chip within
- caravan construction Single key for all locks
- All models comply with British and European safety standards

Price List

Recommended retail price. Prices include VAT @ 17.5%. Effective from 1st January 2007 (Issue 3)



Charisma

Charisma 230	£11,245
Charisma 535	£11,375
Charisma 540	£12,445
Charisma 555	£12,245
Charisma 560	£11,995
Charisma 570	£12,535
Charisma 590	£13,745
Charisma 620	£13,895

Challenger

Challenger 480	£13,725
Challenger 490	£14,795
Challenger 510	
Challenger 530	
Challenger 540	
Challenger 560	

Conqueror

Conqueror 630	£17,345
Conqueror 645	£17,345
Conqueror 655	£17,345

All prices exclude a recommended dealer delivery charge of £495 (including VAT).



Caravans





Factory Fitted Optional Extras

The following prices are for optional extras fitted at the time of manufacture of the caravan.

	Weight	Price
Wrap round seating in lieu of drawer chest	-11kg	FOC
Alternative fabric scheme	-	£50
Built-in microwave oven (Charisma only)	+13kg	£115
Radio/CD/MP3 player (Charisma only)	+2kg	£140
Alarm system (infra-red with tilt sensor and key-fob operation, Charisma only)	+2kg	£195
Sidelift jack (Challenger only)	+3kg	£55
Upgrade from radio/CD/MP3 to combined radio/CD/MP3 and DVD player (Challenger and Conqueror)	-	£225
Dometic B2200 roof-mounted air conditioner (Conqueror only, in place of Omnivent)	+31kg	£1,195

Please note that the key-fob operated entry light and 12V isolation is no longer part of the specification on Conqueror Models

This price list supersedes all previous price lists. The Swift Group Limited (Swift) reserves the right to alter specifications and prices at any time as materials and conditions demand. Distributors and dealers sell Swift products on their own account and not as agents of Swift. Accordingly, they have no authority to bind Swift or to make any representation or undertaking whatsoever on behalf of Swift.



Dunswell Road, Cottingham, East Yorkshire HU16 4JX. Tel: 01482 847332 Fax: 01482 841042 email: enquiry@swiftleisure.co.uk
website: www.swiftcaravans.co.uk
A MEMBER OF THE SWIFT GROUP



Swift Caravans



Swift Group warranty cover for your peace of mind

Complete customer satisfaction is always a top priority at Swift and the quality ethos extends to the after sales service and market-leading manufacturer's warranty package that comes with every new Swift caravan. This is designed to give customers confidence in the latest generation of touring caravans.

Six-year bodyshell integrity guarantee

The guarantee extends to the following items:-Body leaks and delamination: water ingress through any permanently sealed seam joints or delamination of panels and floor, being part of the original manufacturer's construction.

The manufacturer will honour the guarantee for 72 months from the date of purchase, provided that the caravan has had an Annual Service including a damp meter test, within 90 days before or 60 days after each anniversary of the original date of purchase (or hire purchase). The sixth Annual Service must, however, be carried out before the expiry of the 72 month period from the original date of purchase (or hire purchase).

Three-year SuperSure manufacturer's warranty

The manufacturer will honour the warranty for 36 months from the date of purchase (or hire purchase), provided that the caravan has had an Annual Service within 90 days before or 60 days after each anniversary of the original date of purchase (or hire purchase). The third Annual Service must, however, be carried out before the expiry of the 36 month period from the original date of purchase (or hire purchase).

In the first 12 months the warranty will cover:

Faults arising from a manufacturing defect but not those which are a result of normal wear and tear or those which relate to replacement light bulbs.

Also not covered under the first year are faults resulting from accidental damage or damage caused by misuse of any component part of the caravan.

In the years two and three the warranty will cover:

- All original components of the caravan including permanently fitted equipment* forming part of the manufacturer's original specification.
- 2. Water ingress and body delamination.

For the full terms and conditions of these Warranties please refer to the warranty section in the Owner's, Service and warranty Handbook, or check the details on our website.

Details of your nearest authorised Swift Group Service Centre can be obtained by contacting the Swift Group Customer Care Department on 01482 875740 or enquiring on our website:

www.swiftleisure.co.uk

* Microwave ovens 1 year only

CRIS

For added security all Swift caravans come registered with the Caravan Registration and Identification Scheme (CRiS), the UK's official database of caravans and their keepers. Swift caravans not only carry the unique 17 digit CRiS Vehicle Identification Number (VIN) die stamped into the chassis, but windows are also etched with the VIN and there is an electronic tag embedded within the bodywork for extra security. Specialist insurance companies increasingly require registration with CRiS before granting cover and when you come to sell your caravan your CRiS registration will prove invaluable.



All Swift Group models have been certified by the National Caravan Council for compliance with stringent European Standards, British Legislation and industry set Codes of Practice specifically relating to health and safety issues.

The approval process covers the testing and inspection of critical areas of the product from fire safety, weights and dimensions, to gas, electrics and ventilation. Every Swift caravan carries the "NCC Approved Caravan" badge.

The NCC also conduct unannounced inspections at the Swift Group factory to ensure continued compliance. NCC Approval gives you peace of mind that your caravan is legal and safe.



Quality with Style

Swift Caravans

Dunswell Road, Cottingham, East Yorkshire HU16 4JX. Tel: 01482 847332 Fax: 01482 841042 email: enquiry@swiftleisure.co.uk website: www.swiftcaravans.co.uk

A MEMBER OF THE SWIFT GROUP

Dealer stamp

This brochure does not constitute an offer by Swift Group Limited (Swift). Swift reserves the right to alter specifications and prices at any time as materials and conditions demand. Distributors and dealers sell Swift products on their own account and not as agents of Swift. Accordingly they have no authority to bind Swift or to make any representation or undertaking whatsoever on behalf of Swift.

Issued 1st September 2006