





High specification security includes a 'Phantom' round-the-clock satellite monitoring system, AL-KO Secure wheel locks and an intruder alarm system. A freestanding multimedia centre includes a 15" flat-screen TV with Freeview, DVD/CD player and DVB radio.





# Swift Group warranty cover for your peace of mind

**Complete customer satisfaction** is always a top priority at Swift and the quality ethos extends to the after sales service and market-leading manufacturer's warranty package that comes with every new Swift caravan. This is designed to give customers confidence in the latest generation of touring caravans.

## Six-year bodyshell integrity guarantee

The guarantee extends to the following items:-

Body leaks and delamination: water ingress through any permanently sealed seam joints or delamination of panels and floor, being part of the original manufacturer's construction.

The manufacturer will honour the guarantee for 72 months from the date of purchase, provided that the caravan has had an Annual Service including a damp meter test, within 90 days before or 60 days after each anniversary of the original date of purchase (or hire purchase). The sixth Annual Service must, however, be carried out before the expiry of the 72 month period from the original date of purchase (or hire purchase).

# Three-year SuperSure manufacturer's warranty

The manufacturer will honour the warranty for 36 months from the date of purchase (or hire purchase), provided that the caravan has had an Annual Service within 90 days before or 60 days after each anniversary of the original date of purchase (or hire purchase). The third Annual Service must, however, be carried out before the expiry of the 36 month period from the original date of purchase (or hire purchase).



All Swift models have been certified by the National Caravan Council for compliance with stringent European Standards, British Legislation and industry set Codes of Practice specifically relating to health and safety issues.

The approval process covers the testing and inspection of critical areas of the product from fire safety, weights and dimensions, to gas, electrics and ventilation. Every Swift caravan carries the "NCC Approved Caravan" badge.

The NCC also conduct unannounced inspections at the Swift Group factory to ensure continued compliance. NCC Approval gives you peace of mind that your caravan is legal and safe.



Swift Caravans, Dunswell Road, Cottingham, East Yorkshire HU16 4JX. Tel: 01482 847332 Fax: 01482 841042 email: enquiry@swiftleisure.co.uk website: www.swiftcaravans.co.uk

bulbs. caravan.

1. Original components of the caravan including permanently fitted equipment forming part of the manufacturer's original specification.\* 2. Water ingress and body delamination. \*There are certain exclusions. For the full terms and conditions of these

## In the first 12 months the warranty will cover:

Faults arising from a manufacturing defect but not those which are a result of normal wear and tear or those which relate to replacement light

Also not covered under the first year are faults resulting from accidental damage or damage caused by misuse of any component part of the

## In the years two and three the warranty will cover:

Warranties please refer to the warranty section in the Owner's, Service and Warranty Handbook, or check the details on our website.

Details of your nearest authorised Swift Group Service Centre can be obtained by contacting the Swift Group Customer Care Department on 01482 875740 or enquiring on our website: www.swiftleisure.co.uk

Your Local Dealer

This brochure does not constitute an offer by Swift Group Limited (Swift). Swift reserves the right to alter specifications and prices at any time as materials and conditions demand. Distributors and dealers sell Swift products on their own account and not as agents of Swift. Accordingly they have no authority to bind Swift or to make any representation or undertaking whatsoever on behalf of Swift.

All props are for photographic purposes only and are not included in the specification. Issued August 2007. Cars courtesy of Land Rover.

# Quality with Style



# Conqueror





**Exclusive 2.3m wide exteriors** combine with luxurious interiors in the most sophisticated Swift range yet. Metallic silver sidewalls and striking graphics set the exterior tone while the high interior specification includes spacious walk-in showers in three models and superior Alde radiator-type central heating in twin axle layouts.





Conqueror 480

Conqueror 480



# **Conqueror** specification



Conqueror 480











Insulated water tank

MODEL	480	530	540	630	645
Berths	2	4	4	4	4
Number of Axles	1	1	1	2	2
Internal Length (at bed box height)	4.74m/15'7"	5.50m/18'1"	5.50m/18'1"	6.27m/20'7"	6.27m/20'7"
Headroom (max)	1.95m/6'5"	1.95m/6'5"	1.95m/6'5"	1.95m/6'5"	1.95m/6'5"
Overall Width	2.29m/7'6"	2.29m/7'6"	2.29m/7'6"	2.29m/7'6"	2.29m/7'6"
Overall Height (including TV aerial)	2.70m/8'10"	2.70m/8'10"	2.70m/8'10"	2.70m/8'10"	2.70m/8'10"
Overall Length	6.42m/21'1"	7.18m/23'7"	7.18m/23'7"	7.95m/26'1"	7.95m/26'1"
Mass in Running Order (including tolerance)	1210kg/23.8cwt	1390kg/27.4cwt	1353kg/26.6cwt	1532kg/30.2cwt	1532kg/30.2cwt
Essential Habitation Equipment Payload	105kg/2.1cwt	105kg/2.1cwt	105kg/2.1cwt	104kg/2.0cwt	104kg/2.0cwt
Personal Effects Payload	105kg/2.1cwt	133kg/2.6cwt	133kg/2.6cwt	141kg/2.8cwt	141kg/2.8cwt
Optional Equipment Payload	4kg/0.1cwt	4kg/0.1cwt	9kg/0.2cwt	38kg/0.7cwt	38kg/0.7cwt
Maximum Technical Permissible Laden Mass	1424kg/28.1cwt	1632kg/32.2cwt	1600kg/31.5cwt	1815kg/35.7cwt	1815kg/35.7cwt
Awning A/A Dimension <sup>+</sup>	9.11m/29'11"	9.87m/32'5"	9.87m/32'5"	10.64m/34'11"	10.64m/34'11"
Tyre Size	175 R14 99	195/70 R15 104	205/65 R15 102	175/65 R14 86	175/65 R14 86

# BED SIZES

Front Double <sup>††</sup>	213cm x 180cm/7'0" x 5'11"	213cm x 180cm/7'0" x 5'11"	213cm x 159cm/7'0" x 5'3"	206cm x 159cm/6'9" x 5'3"	206cm x 167cm/6'9" x 5'6"
or One Single	190cm x 72cm/6'3" x 2'4"	180cm x 72cm/5'11" x 2'4"	167cm x 72cm/5'6" x 2'4"	167cm x 70cm/5'6" x 2'4"	190cm x 70cm/6'3" x 2'4"
and One Single	190cm x 72cm/6'3" x 2'4"	190cm x 72cm/6'3" x 2'4"	159cm x 72cm/5'3" x 2'4"	159cm x 70cm/5'3" x 2'4"	167cm x 70cm/5'6" x 2'4"
Rear Double			192cm x 138cm/6'4" x 4'6"	190cm x 134cm/6'3" x 4'3"	184cm x 133cm/6'0" x 4'4"
Side Single (offside)		180cm x 70cm/5'11" x 2'4"			
Side Single (nearside)					
Side Bunk		176cm x 59cm/5'9" x 1'11"			

† Note on awning sizes: Due to the varying awning designs and sizes the awning sizes given are approximate only. Specific awning sizes must be confirmed by your dealer or the awning manufacturer prior to purchase. ++ Double bed size is quoted with wrap round seating.

# **Features**

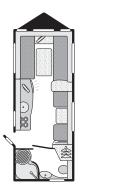
#### **BODY AND EXTERIOR** FOUIPMENT

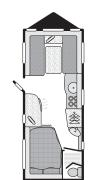
- 2.29m (7'6") Overall body width • 1.95m (6'5") internal headroom
- AL-KO galvanised steel chassis with Euro-Axle(s)
- AL-KO Euro overrun device with two-way assisted handbrake
- AL-KO AKS 3004 stabiliser
- AL-KO side mountable jack • Heavy duty corner steadies, lockable
- at rear
- Hitch and A-frame cover with
- plug tidies
- Alloy wheels
- Spare wheel (steel) and underslung carrier
- One-piece, high gloss, thick gauge aluminium sidewalls
- **NEW** silver metallic finish sidewalls Moulded front panel with three opening
- windows and door with gas struts • NEW moulded rear panel
- incorporating spoiler, high-level brake light and rear light clusters
- Heki large tilting panoramic roof window with flynet and blind

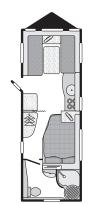
#### • Flush fitting, aluminium framed double-glazed opening windows with night ventilation position

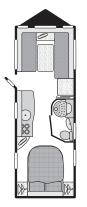
- NEW 45mm (2") wider and 80mm (3") taller exterior two-part door with interior moulded liner, window, blind and waste bin
- Exterior access battery box with satellite aerial inlet and mains electric inlet (battery not included) Lined external access locker with
- 230V external socket • External access door (model specific)
- Gas barbecue point with isolation valve
- Flush fitting awning light
- Fixing points for rear-mounted cycle rack
- 25mm 'sandwich' sidewalls with HD polystyrene insulation core
- 32mm semi-'sandwich' roof with HD polystyrene insulation core
- 44mm 'sandwich' floor with styrofoam insulation core
- LIVING AREA
- Large upper lockers with patented, injection-moulded spaceframe
- construction and curved doors
- Rolled edged hardwood mouldings to worktops











# PHANTOM

# Phantom 'ProActive' satellite monitoring system

Linked to the alarm, the monitoring system lies dormant when not in use to preserve the battery back up, which lasts a class-leading 6 months for a 85Ah battery. The alarm is activated in three ways - a break-in, the caravan moving or interference with the power supply.

Once activated by the alarm, a GSM (phone) message is sent to the Phantom 24hr monitoring centre, which activates the GPS satellite tracking and contacts the owner to establish whether an incident has occurred. If there has been an incident, the owner simply has to obtain a crime reference number from the police. Phantom then takes over and cooperates with the police to recover the stolen caravan. Average recovery time is 70 minutes.

- NEW gas strut supports to front roof locker doors
- Seat bases with spaceframe construction, full front access and space for larger items
- Fixed beds with aluminium frames to maximise strength and storage space Hinged seat and bed tops supported in open position for easy access
- Mattresses and seat cushions supported by beech slats for extra comfort Sprung interior seat and
- backrest cushions • NEW 'Ultra Comfort' luxury deep
- sprung bed mattresses on fixed beds Seat and backrest ventilation boards Chest of drawers with
- Free-standing table with dedicated storage location
- 2 x scatter cushions 2 x pillow size cushions in fixed bed models
- Twin curtain track for improved hanging and ease of use
- Bemovable carpets over woodblock effect vinyl flooring Analogue clock

# KITCHEN

- 107 litre fridge in single-axle models with electronic ignition and digital controls for energy selection and temperature
- NEW 175 litre fridge/freezer in twinaxle models with electronic ignition and digital controls for energy selection and temperature
- Microwave oven built-in to ventilated facia
- Recessed stainless steel bowl Removable drainer with
- dedicated storage Food arade nylon chopping board
- with dedicated storage Chrome finish brass pillar tap with
- long spout • Stoves thermostatic oven and
- separate grill Stoves dual fuel hob with 800W electric hotplate and 3 gas burners with electronic ignition and flame
- failure protection · Glass hob lid with safety cut-out feature • NEW moulded crockery tray with
- securing straps
- Slide-out storage rack
- Moulded cutlery drawer on smooth steel runners

### WASHROOM

- NEW spacious 'walk-in' shower in end washroom models; fully lined cubicle in other models
- NEW non-slip shower mat
- NEW larger Thetford C250 cassette toilet with 18 litre wheeled holding tank and electric flush
- Chrome finish brass shower and washbasin mixer taps
- Mini-Heki rooflight with blind and flyscreen
- Opaque opening window • NEW 32mm thick lightweight
- washroom door

# FITTINGS AND EQUIPMENT

- NEW cassette flyscreens and pleated blinds on all windows (new feature on front windows)
- Door flyscreen with easy concertina action
- Omnivent 3-speed fan and skylight
- 'Mini-Heki' or 'Midi-Heki' clear rooflight with flyscreen and blind (model specific) Gas regulator for Propane and
- Butane mounted on front bulkhead
- Isolation taps for gas appliances

# Smoke alarm

- Entrance step
- Entrance mat fitted in tray
- Domestic style cabinet hinges

# HEATING AND PLUMBING

- Inboard semi-rigid fresh water pipes
- High capacity in-board water pump with self priming and pressure regulating accumulator
- Large bore underslung rigid waste pipes
- NFW underfloor 401 insulated water tank and wheeled waste
- water container

# In Twin-axle models:

- Alde Hydronic Compact 3010 radiator heating system with combined water heating
- Dual fuel 6.4kW gas and 2kW electric power sources
- Programmable 24 hour, 7 day timer
- In Single-axle models: • Dual fuel gas and 800W mains
- electric storage water heater • Dual fuel 3kW gas and 2kW electric
- space heater

• Blown air system ducted to living, sleeping and washroom areas

# ELECTRICAL

- Fully protected mains electric system with three 230V sockets
- 18 amp switchmode charger/transformer
- NEW 12V LCD/touch control panel with battery selection, battery state meter, fresh water tank level, clock, lighting and water pump circuit controls
- Solar panel connection provision
- Freeview digital and analogue tuners, DVD/CD player, DVB radio, 12v and 230v power supply
- NEW two TV positions with 230V, 12V and coax aerial sockets
- Status 530 directional TV/FM aerial and booster • External coax connection point for
- aerial or satellite dish • NEW flush finish mains lights in front
- locker corner panels
- NEW feature panel with clock and
- NEW over-locker ambient lighting

- Fluorescent light in kitchen
- Halogen adjustable task lighting in lounge and sleeping areas
- NEW wardrobe light
- 25 metre mains hook-up cable

## SAFETY AND SECURITY

- AL-KO Secure portable wheel lock (two for twin-axle models)
- NEW 'Phantom' round-the-clock satellite tracking system and first year's subscription
- Passive infra-red intruder alarm system with tilt sensor and key fob operation CRiS identity number etched to
- windows and caravan chassis Concealed security data chip within
- caravan construction
- NEW high security lock with 'flipper key for entrance door
- Single key for all other locks All models comply with British and
- European safety standards
- - down-light in front locker

• NEW 15" flat-screen TV with