# Abbey warranty cover

# for your peace of mind

Complete customer satisfaction is always a top priority at Abbey and the quality ethos extends to the after sales service and market-leading manufacturer's warranty package that comes with every new Abbey caravan. This is designed to give owners confidence in the latest generation of touring caravans.

### Six-year bodyshell integrity guarantee

The guarantee extends to the following items:
Body leaks and delamination: water ingress through any permanently sealed seam joints or delamination of panels and floor, being part of the original manufacturer's construction.
The manufacturer will honour the guarantee for 72 months from the date of purchase, provided that the caravan has had an Annual Service including a damp meter test, within 90 days before or 60 days after each anniversary of the original date of purchase (or hire purchase). The sixth Annual Service must, however, be carried out before the expiry of the 72 month period from the original date of purchase (or hire purchase).

#### Three-year SuperSure manufacturer's warranty

The manufacturer will honour the warranty for 36 months from the date of purchase (or hire purchase), provided that the caravan has had an Annual Service within 90 days before or 60 days after each anniversary of the original date of purchase (or hire purchase). The third Annual Service must, however, be carried out before the expiry of the 36 month period from the original date of purchase (or hire purchase).

#### In the first 12 months the warranty will cover:

Faults arising from a manufacturing defect but not those which are a result of normal wear and tear or those which relate to replacement light bulbs. Also not covered under the first year are faults resulting from accidental damage or damage caused by misuse of any component part of the caravan.

#### In the years two and three the warranty will cover:

- 1 Original components of the caravan including permanently fitted equipment forming part of the manufacturer's original specification.\*
- 2. Water ingress and body delamination.
- \*There are certain exclusions. For the full terms and conditions of these warranties please refer to the warranty section in the Owner's, Service and Warranty Handbook, or check the details on our website.

Details of your nearest authorised Abbey Service Centre can be obtained by contacting the Swift Group Customer Care Department on 01482 875740 or enquiring on our website: www.abbeycaravans.co.uk



All Abbey models have been certified by the National Caravan Council for compliance with stringent European Standards, British Legislation and industry set Codes of Practice specifically relating to health and safety issues. The approval process covers the testing and inspection of critical areas of the product from fire safety, weights and dimensions, to gas, electrics and ventilation. Every Abbey caravan carries the 'NCC Approved Caravan' badge. The NCC also conducts unannounced inspections at the Swift Group factory to ensure continued compliance. NCC Approval gives you peace of mind that your caravan is legal and safe.

Your local dealer



Leaders in Leisure

Abbey Caravans, Dunswell Road, Cottingham, East Yorkshire HU16 4JX. Tel: 01482 847332 Fax: 01482 841042 email: enquiry@swiftgroup.co.uk website: www.abbeycaravans.co.uk This brochure does not constitute an offer by Swift Group Limited (Swift). Swift reserves the right to alter specifications and prices at any time as materials and conditions demand. Distributors and dealers sell Abbey products on their own account and not as agents of Swift. Accordingly, they have no authority to bind Swift or to make any representation or undertaking whatsoever on behalf of Swift.

All props are for photographic purposes only and are not included in the specification

Issued September 2008





Leaders in Leisure









The GTS successfully combines classic Abbey styling with contemporary living and an impressive range of high-spec equipment. Bright new ideas, like energy saving LED lighting, are incorporated in all 6 models including the two new twin axle layouts, making the range even more appealing. The exterior finish is superior to standard caravans with attractive high gloss one-piece thick gauge aluminium sidewalls and a smart one-piece full height moulded rear panel.



Alloy wheels
Stylish alloy wheels with receiver
for AL-KO Secure portable
wheel lock



Shock absorbers Shock absorbers give more stable, smooth towing







Light oak woodgrain and warm soft furnishings create a welcoming interior and with a generous 7'6" (2.3m) width and 6'5" (1.95m) headroom, all models have the luxury of more useful space in living areas and washrooms.

Spaceframe technology ensures seats and lockers are strong and precision-built.



Radio/CD/MP3 player
Radio/CD/MP3 player with iPod/
MP3 player connection



Water tank
40 litre underfloor insulated
water tank (twin axles only)

Kitchens are well equipped with a 107-litre fridge with digital controls and built-in microwave oven, in addition to the multi fuel hob.

New energy efficient lighting that features a combination of LED and ambient overlocker lighting saves 50% of full lighting power consumption. This prolongs the life of your battery and makes it realistic to power the system from a solar panel, giving greater independence.



**LED lighting**Detail lighting by high output, soft white LEDs



Over-locker ambient lighting
Concealed soft white fluorescent tubes provides a warm, subtle interior light



luxury deep sprung mattress with an aluminium frame bed to maximise strength and storage space. All washrooms offer a fully lined shower, with end washroom layouts having the luxury of a walk in shower with a separate drying area. Hi-tech features include a radio/CD/MP3 player with iPod/MP3 player connection and an alarm system.



Quality carpet Luxury carpet with 45oz pile weight (a 70% increase) looks good longer

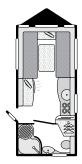


Pleated Heki blind
Easy action pleated blind
provides shade for day or night

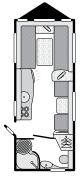




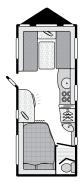
# Specification

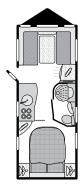


185 R14 102



195/70 R15 104

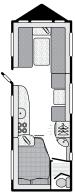




185 R14 102



175/65 R14 86



175/65 R14 86



Awning light
LED awning light provides
energy efficient lighting



Positive door catches
Positive catches on all
overhead locker doors provide
secure storage, even whilst on
the move



More mains sockets
Models now feature five 230V
sockets to meet modern
power demands



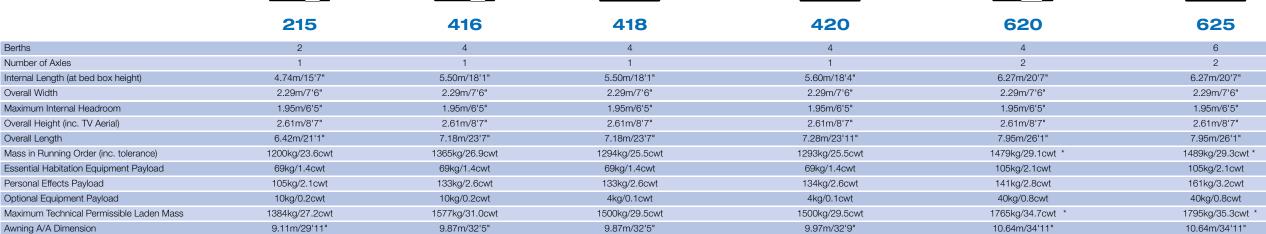
Stylish rear light clusters

#### NEW adjustable LED spot lighting in lounge and sleeping areas

- Wardrobe light
- 25 metre mains hook-up cable

#### Safety and Security

- NEW higher tyre ratings
   10% load margin at 130kph (law permitting)
- Receiver for AL-KO Secure portable wheel lock
- Passive infra-red alarm system with tilt sensor and key fob operation
- Smoke alarm
- CRiS identity number etched to windows and caravan chassis
- Concealed security data chip within caravan construction
- High security entrance lock with flipper key.



### **Bed Sizes**

Tyre Size

Front Double	2.13m x 1.90m/7'0" x 6'3"	2.13m x 1.80m/7'0" x 5'11"	2.13m x 1.59m/7'0" x 5'3"	2.13m x 1.43m/7'0" x 4'8"	2.13m x 1.67m/7'0" x 5'6"	2.13m x 1.43m/7'0" x 4'8"
Front Nearside Single	1.90m x 0.72m/6'3" x 2'4"	1.80m x 0.72m/5'11" x 2'4"	1.67m x 0.72m/5'6" x 2'4"		1.67m x 0.72m/5'6" x 2'4"	1.90m x 0.72m/6'3" x 2'4"
Front Offside Single	1.90m x 0.72m/6'3" x 2'4"	1.90m x 0.72m/6'3" x 2'4"	1.59m x 0.72m/5'3" x 2'4"		1.90m x 0.72m/6'3" x 2'4"	1.75m x 0.72m/5'9" x 2'4"
Rear Double			1.92m x 1.38m/6'4" x 4'6"	1.87m x 1.33m/6'2" x 4'4"	1.93m x 1.37m/6'4" x 4'6"	1.92m x 1.38m/6'4" x 4'6"
Offside Single		1.80m x 0.70m/5'11" x 2'4"				1.80m x 0.70m/5'11" x 2'4"
Side Bunk		1.76m x 0.59m/5'9" x 1'11"				1.76m x 0.59m/5'9" x 1'11"

185 R14 102

Bed sizes: Please note that double bed sizes are quoted with wrap round seating

Awning sizes: Due to the varying awning designs and sizes the awning sizes given are approximate only.

Specific awning sizes must be confirmed by your dealer or the awning manufacturer prior to purchase.

\* Estimated

# Features

## Key features

- 2.29m (7'6") wide bodyshell
- 1.95m (6'5") headroom
- One-piece, thick gauge, high gloss aluminium sidewalls
- NEW shock absorbers for a smoother more stable ride
- NEW higher tyre ratings for greater safety margin
- 45mm (2") wider and 80mm (3") taller entrance door
- Lined external locker with 230V socket
- NEW LED spot lighting giving 50% reduction in total lighting power consumption
- Over-locker fluorescent ambient lighting
- NEW positive overhead locker catches for secure loading
- NEW Heki Deluxe pleated rooflight blind
- 'Ultra Comfort' luxury deep sprung bed mattress in fixed bed models

- NEW carpet with 45oz pile weight (70% increase)
- NEW 40 litre underfloor insulated fresh water tank in twin-axle models
- Fully lined shower in all models
- Thetford C250 toilet with 18 litre wheeled holding tank
- 700W built-in microwave oven
- Radio/CD/MP3 player with iPod/MP3 player connection
- NEW five 230V sockets
- Alarm system

# Additional features

## Exterior

- AL-KO galvanised steel chassis with Furo-Axle
   Gas reg
- AL-KO Euro overrun device with two-way assisted handbrake
- AL-KO AKS 3004 stabiliserNEW 13-pin 'Jaeger' 12V
- car connector

   Exclusive alloy wheels

- Spare wheel (steel) and underslung carrier
- NEW Heki De-Luxe large tilting panoramic roof window with flynet and pleated blind
- Exclusive shape double-glazed opening windows with night ventilation position
- Exterior two-part door, 45mm (2") wider and 80mm (3") taller, with interior moulded liner, window, blind and waste bin
- Exterior access battery box with satellite aerial inlet and mains electric inlet (battery not included)
- External access door (GTS 418 and 620)
- NEW LED awning light
- Gas regulator for Propane and Butane mounted on front bulkhead
- Entrance step
- 25mm 'sandwich' sidewalls with HD polystyrene insulation core
- 32mm semi-'sandwich' roof with HD polystyrene insulation core

- 44mm 'sandwich' floor with styrofoam insulation core
- Cassette flyscreens and pleated blinds on all windows
  - Door flyscreen with easy concertina action

Interior

- Multi-position 'Mini-Heki' or 'Midi-Heki' clear rooflight with flyscreen and blind (model specific)
- Large overhead lockers with patented, injection-moulded spaceframe construction and curved doors
- Seat bases with spaceframe construction, full front access and space for larger items
- Fixed beds with aluminium frames to maximise strength and storage space
- Hinged seat and bed tops supported in open position for easy access
   Mattresses and seat cushions

extra comfort

supported by beech slats for

- Sprung interior seat and backrest cushions
- Seat and backrest ventilation boards
- Chest of drawers with occasional table (except GTS 420)
- Free-standing table with dedicated storage location
- 2 x scatter cushions
- Twin curtain track for improved hanging and ease of use
- Removable carpets over woodblock effect vinyl flooring
   Removable sink drainer with
- dedicated storageFood grade nylon chopping board with dedicated storage
- Slide-out storage rack
- Moulded cutlery drawer on smooth steel runners
- Chrome finish brass mixer taps, separate shower taps
- Spacious 'walk-in' showers in end washroom models; lined cubicles in other models

- 32mm thick lightweight washroom door with metal domestic style handle
- Equipment
   107 litre fridge with curved door, electronic ignition and digital controls for energy selection
- and temperatureThermostatic oven and separate grill
- Dual fuel hob with 800W electric hotplate and 3 gas burners with electronic ignition and flame failure protection
- Glass hob lid with safety cut-out feature
- Dual fuel gas and 800W mains electric storage water heater
- Dual fuel 3kW gas and 2kW electric space heater with automatic ignition
- Blown air system ducted to living, sleeping and washroom areas
- Grade 2 classification for heating and thermal insulation

- Inboard semi-rigid fresh water pipes
- High capacity in-board water pump with self priming and pressure regulating accumulator
- Isolation taps for gas appliancesLarge bore underslung rigid
- waste pipes

   20 amp switchmode charger/
- 12V LCD/touch control panel with battery selection, battery state meter, clock, lighting and water pump circuit controls.
- Solar panel connection provision
- NEW two TV positions with 230V, 12V and coax aerial sockets
- External coax connection point for aerial or satellite dish
- Status 530 directional TV/FM aerial and booster
  Flush finish mains lights in front
- locker corner panels

   Feature panel with down-light in
- front locker and NEW digital clock
- Fluorescent light in kitchen