



Brightstar
Morningstar
Firestar
Tristar
Sunstar
Superstar











Alloy wheels
Stylish alloy wheels with receiver for
AL-KO Secure portable wheel lock




Shock absorbersShock absorbers give more stable, smooth towing



Positive door catches

Positive catches on all overhead locker doors provide secure storage, even whilst on the move





Quality carpet
Luxury carpet with 45oz pile weight
(a 70% increase) looks good longer



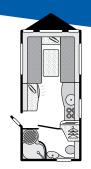
More mains sockets

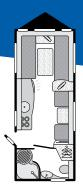
Models now feature five 230V sockets
to meet modern power demands

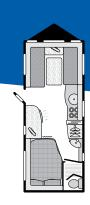


Rear lightsStylish rear light clusters

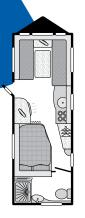
SPECIFICATIONS

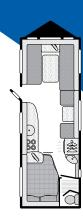












Model	Brightstar	Morningstar	Firestar	Tristar	Sunstar	Superstar
Berths	2	4	4	4	4	6
Number of Axles	1	1	1	1	2	2
Internal Length (at bed box height)	4.74m/15'7"	5.50m/18'1"	5.50m/18'1"	5.60m/18'4"	6.27m/20'7"	6.27m/20'7"
Overall Width	2.29m/7'6"	2.29m/7'6"	2.29m/7'6"	2.29m/7'6"	2.29m/7'6"	2.29m/7'6"
Maximum Internal Headroom	1.95m/6'5"	1.95m/6'5"	1.95m/6'5"	1.95m/6'5"	1.95m/6'5"	1.95m/6'5"
Overall Height (inc. TV Aerial)	2.61m/8'7"	2.61m/8'7"	2.61m/8'7"	2.61m/8'7"	2.61m/8'7"	2.61m/8'7"
Overall Length	6.42m/21'1"	7.18m/23'7"	7.18m/23'7"	7.28m/23'11"	7.95m/26'1"	7.95m/26'1"
Mass in Running Order (inc. tolerance)	1200kg/23.6cwt	1365kg/26.9cwt	1294kg/25.5cwt	1293kg/25.5cwt	1479kg/29.1cwt *	1489kg/29.3cwt *
Essential Habitation Equipment Payload	69kg/1.4cwt	69kg/1.4cwt	69kg/1.4cwt	69kg/1.4cwt	105kg/2.1cwt	105kg/2.1cwt
Personal Effects Payload	105kg/2.1cwt	133kg/2.6cwt	133kg/2.6cwt	134kg/2.6cwt	141kg/2.8cwt	161kg/3.2cwt
Optional Equipment Payload	10kg/0.2cwt	10kg/0.2cwt	4kg/0.1cwt	4kg/0.1cwt	40kg/0.8cwt	40kg/0.8cwt
Maximum Technical Permissible Laden Mass	1384kg/27.2cwt	1577kg/31.0cwt	1500kg/29.5cwt	1500kg/29.5cwt	1765kg/34.7cwt *	1795kg/35.3cwt *
Awning A/A Dimension	9.11m/29'11"	9.87m/32'5"	9.87m/32'5"	9.97m/32'9"	10.64m/34'11"	10.64m/34'11"
Tyre Size	185 R14 102	195/70 R15 104	185 R14 102	185 R14 102	175/65 R14 86	175/65 R14 86

Bed Sizes

Front Double	2.13m x 1.90m/7'0" x 6'3"	2.13m x 1.80m/7'0" x 5'11"	2.13m x 1.59m/7'0" x 5'3"	2.13m x 1.43m/7'0" x 4'8"	2.13m x 1.67m/7'0" x 5'6"	2.13m x 1.43m/7'0" x 4'8"
Front Nearside Single	1.90m x 0.72m/6'3" x 2'4"	1.80m x 0.72m/5'11" x 2'4"	1.67m x 0.72m/5'6" x 2'4"		1.67m x 0.72m/5'6" x 2'4"	1.90m x 0.72m/6'3" x 2'4"
Front Offside Single	1.90m x 0.72m/6'3" x 2'4"	1.90m x 0.72m/6'3" x 2'4"	1.59m x 0.72m/5'3" x 2'4"		1.90m x 0.72m/6'3" x 2'4"	1.75m x 0.72m/5'9" x 2'4"
Rear Double			1.92m x 1.38m/6'4" x 4'6"	1.87m x 1.33m/6'2" x 4'4"	1.93m x 1.37m/6'4" x 4'6"	1.92m x 1.38m/6'4" x 4'6"
Offside Single		1.80m x 0.70m/5'11" x 2'4"				1.80m x 0.70m/5'11" x 2'4"
Side Bunk		1.76m x 0.59m/5'9" x 1'11"				1.76m x 0.59m/5'9" x 1'11"

Bed sizes: Please note that double bed sizes are quoted with wrap round seating

Awning sizes: Due to the varying awning designs and sizes the awning sizes given are approximate only. Specific awning sizes must be confirmed by your dealer or the awning manufacturer prior to purchase

* Estimated

Key features

- 2.29m (7'6") wide bodyshell
- 1.95m (6'5") headroom
- One-piece, thick gauge, high gloss aluminium sidewalls
- NEW shock absorbers for a smoother more stable ride
- NEW higher tyre ratings for greater safety margin
- 45mm (2") wider and 80mm (3") taller entrance door
- Lined external locker with 230V socket
- NEW LED spot lighting giving 50% reduction in total lighting power consumption
- Over-locker fluorescent ambient lighting
- NEW positive overhead locker catches for secure loading
- NEW Heki Deluxe pleated rooflight blind
- 'Ultra Comfort' luxury deep sprung bed mattress in fixed bed models
- NEW carpet with 45oz pile weight (70% increase)
- NEW 40 litre underfloor insulated fresh water tank in twin-axle models
- Fully lined shower in all models.
- Thetford C250 toilet with 18 litre wheeled holding tank

- 700W built-in microwave oven
- Radio/CD/MP3 player with iPod/MP3 player connection
- NEW five 230V sockets
- Alarm system

Additional features

- AL-KO galvanised steel chassis with Euro-Axle
- AL-KO Euro overrun device with two-way assisted handbrake
- AL-KO AKS 3004 stabiliser
- NEW 13-pin 'Jaeger' 12V car connector
- Exclusive alloy wheels
- Spare wheel (steel) and underslung carrier
- NEW Heki De-Luxe large tilting panoramic roof window with flynet and pleated blind
- Exclusive shape double-glazed opening windows with night ventilation position
- Exterior two-part door, 45mm (2") wider and 80mm (3") taller, with interior moulded liner, window, blind and waste bin
- Exterior access battery box with satellite aerial inlet and mains electric inlet (battery not included)
- External access door (Firestar and Sunstar)

- NEW LED awning light
- Gas regulator for Propane and Butane mounted on front bulkhead
- Entrance sten
- 25mm 'sandwich' sidewalls with HD polystyrene insulation core
- 32mm semi-'sandwich' roof with HD polystyrene insulation core
- 44mm 'sandwich' floor with styrofoam insulation core

Interior

for easy access

- · Cassette flyscreens and pleated blinds on all windows
- Door flyscreen with easy concertina action
- Multi-position 'Mini-Heki' or 'Midi-Heki' clear rooflight with flyscreen and blind (model specific)
- Large overhead lockers with patented, injectionmoulded spaceframe construction and curved doors Seat bases with spaceframe construction, full front
- access and space for larger items Fixed beds with aluminium frames to maximise
- strength and storage space Hinged seat and bed tops supported in open position
- Mattresses and seat cushions supported by beech slats for extra comfort

- Sprung interior seat and backrest cushions
- Seat and backrest ventilation boards
- Chest of drawers with occasional table (except Tristar)
- Free-standing table with dedicated storage location
- 2 x scatter cushions
- Twin curtain track for improved hanging and ease of use
- Removable carpets over woodblock effect vinyl flooring
- Removable sink drainer with dedicated storage
- Food grade nylon chopping board with dedicated storage
- Slide-out storage rack
- Moulded cutlery drawer on smooth steel runners · Chrome finish brass mixer taps, separate
- shower taps Spacious 'walk-in' showers in end washroom models; lined cubicles in other models
- 32mm thick lightweight washroom door with metal domestic style handle

• 107 litre fridge with curved door, electronic ignition and digital controls for energy selection and

- Thermostatic oven and separate grill
- Dual fuel hob with 800W electric hotplate and 3 gas burners with electronic ignition and flame failure protection
- Glass hob lid with safety cut-out feature
- Dual fuel gas and 800W mains electric storage water heater
- Dual fuel 3kW gas and 2kW electric space heater with automatic ignition
- Blown air system ducted to living, sleeping and washroom areas
- Grade 2 classification for heating and thermal insulation
- Inboard semi-rigid fresh water pipes
- High capacity in-board water pump with self priming and pressure regulating accumulator
- Isolation taps for gas appliances
- Large bore underslung rigid waste pipes
- 20 amp switchmode charger/transformer
- 12V LCD/touch control panel with battery selection, battery state meter, clock, lighting and water pump circuit controls.
- Solar panel connection provision
- NEW two TV positions with 230V, 12V and coax

- External coax connection point for aerial or satellite dish
- Status 530 directional TV/FM aerial and booster
- Flush finish mains lights in front locker corner panels
- Feature panel with down-light in front locker and NEW digital clock
- Fluorescent light in kitchen
- NEW adjustable LED spot lighting in lounge and sleeping areas
- Wardrobe light 25 metre mains hook-up cable
- Safety and Security

- NEW higher tyre ratings
 10% load margin at 130kph (law permitting) Receiver for AL-KO Secure portable wheel lock
- Passive infra-red alarm system with tilt sensor and
- key fob operation
- Smoke alarm
- CRiS identity number etched to windows and caravan chássis
- Concealed security data chip within caravan construction
- High security entrance lock with flipper key

ACE FOR YOUR PEACE OF MIND

Complete customer satisfaction is always a top priority at Ace and the quality ethos extends to the after sales service and market-leading manufacturer's warranty package that comes with every new Ace caravan.

This is designed to give owners confidence in the latest generation of touring caravans.

Six-year bodyshell integrity guarantee

The guarantee extends to the following items:
Body leaks and delamination: water ingress through any permanently sealed seam joints or delamination of panels and floor, being part of the original manufacturer's construction.
The manufacturer will honour the guarantee for 72 months from the date of purchase, provided that the caravan has had an Annual Service including a damp meter test, within 90 days before or 60 days after each anniversary of the original date of purchase (or hire purchase). The sixth Annual Service must, however, be carried out before the expiry of the 72 month period from the original date of purchase (or hire purchase).

Three-year SuperSure manufacturer's warranty

The manufacturer will honour the warranty for 36 months from the date of purchase (or hire purchase), provided that the caravan has had an Annual Service within 90 days before or 60 days after each anniversary of the original date of purchase (or hire purchase). The third Annual Service must, however, be carried out before the expiry of the 36 month period from the original date of purchase (or hire purchase).

In the first 12 months the warranty will cover:

Faults arising from a manufacturing defect but not those which are a result of normal wear and tear or those which relate to replacement light bulbs. Also not covered under the first year are faults resulting from accidental damage or damage caused by misuse of any component part of the caravan.

In the years two and three the warranty will cover:

- Original components of the caravan including permanently fitted equipment forming part of the manufacturer's original specification.*
- 2. Water ingress and body delamination.
- * There are certain exclusions. For the full terms and conditions of these warranties please refer to the warranty section in the Owner's, Service and Warranty Handbook, or check the details on our website.

Details of your nearest authorised Ace Service Centre can be obtained by contacting the Swift Group Customer Care Department on 01482 875740 or enquiring on our website: www.ace-caravans.co.uk



All Ace models have been certified by the National Caravan Council for compliance with stringent European Standards, British Legislation and industry set Codes of Practice specifically relating to health and safety issues.

The approval process covers the testing and inspection of critical areas of the product from fire safety, weights and dimensions, to gas, electrics and ventilation. Every Ace caravan carries the "NCC Approved Caravan" badge.

The NCC also conduct unannounced inspections at the Swift Group factory to ensure continued compliance. NCC Approval gives you peace of mind that your caravan is legal and safe.

This brochure does not constitute an offer by Swift Group Limited (Swift). Swift reserves the right to alter specifications and prices at any time as materials and conditions demand. Distributors and dealers sell Ace products on their own account and not as agents of Swift. Accordingly, they have no authority to bind Swift or to make any representation or undertaking whatsoever on behalf of Swift.

 $\ensuremath{\mathsf{All}}$ props are for photographic purposes only and are not included in the specification

Issued September 2008



Enjoy the freedom

Ace Caravans, Dunswell Road, Cottingham, East Yorkshire HU16 4JX. Tel: 01482 847332 Fax: 01482 841042

email: enquiry@swiftgroup.co.uk website: www.ace-caravans.co.uk A MEMBER OF THE SWIFT GROUP Your Local Dealer