





Swift Group Ltd provides a ten year bodyshell integrity warranty and a three year manufacturers warranty on the coachbuilt element of the motorhome - see www.bessacarrmotorhomes.co.uk for more details. Terms and conditions apply. Fiat provide a three-year warranty for the base vehicle and three-year pan European Camper Assistance, road side assistance and breakdown cover operated in conjunction with the RAC, ask your dealer for more details.

See www.bessacarrmotorhomes.co.uk for more model pictures, the gallery is constantly updated as new models are available



For more information and to find your nearest retailer visit us at >> www.bessacarrmotorhomes.co.uk



This brochure does not constitute an offer by Swift Group Limited (Swift). Swift reserves the right to alter specifications and prices at any time as materials and conditions demand. Distributors and dealers sell Bessacarr products on their own account and not as agents of Swift. Accordingly, they have no authority to bind Swift or to make any representation or undertaking whatsoever on behalf of Swift. All props are for photographic purposes only and are not included in the specification. Issued October 2011

E500 Series





The New E500 Series. This stylish range has it all with streamlined design, enhanced performance and leading specification.

The aerodynamic body shell sits on a low line AL-KO chassis, giving car like driving qualities and the classic white exterior has new strong window line graphics tying the cab in to the body.

With all models now getting the new Euro 5 engine with 6-speed gearbox as standard you can be assured of improved fuel economy and acceleration with lower CO<sub>2</sub> emissions. Exciting automatic gearbox options are also available.









A new, specially priced Elegance Pack comes with an upgraded radio/CD player with steering wheel controls, Bluetooth mobile phone connectivity and USB iPod/MP3 device connection, dashboard mount and radio connection for your own Tom Tom SatNav, and a twin view colour reversing camera which can be used en route. The pack is completed with cab air-conditioning and cruise control.



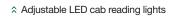




A panoramic sunroof lets natural light in and the ultra-low energy lighting system provides greater independence away from a power source.

With a combination of LED lights, over-locker lighting and feature back-lit acrylic wall panel in the kitchen you can set the mood.















 ↑ Twin view colour reversing camera, allowing en route use (part of Elegance pack)





☆ Granite effect GRP sink with removable drainer co-ordinates with the work tops





Sophisticated interiors have sumptuous soft furnishings with decorative wall panels and new 'Italian Ash' woodgrain gives contemporary colouring with a defined woodgrain texture.

A choice of flexible seating and sleeping arrangements combined with well equipped kitchens and washrooms. With seven models now offering up to 4 berths, they suit both couples and families. For full winter use there is a Winter Pack option which includes fresh and waste water tank heaters, waste pipe insulation and fridge vent covers.







# AL-KO low line chassis gives the

advantage of a lower weight and therefore extra payload, a more rigid construction and improved ride and handling



Superior Alde radiator central heating with daily programmable timer.

Some models also benefit from a heated towel rail in the washroom.





↑ 12V exterior powerpoint for pump filling of the water tank





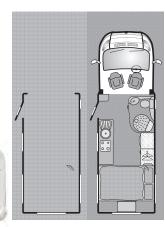


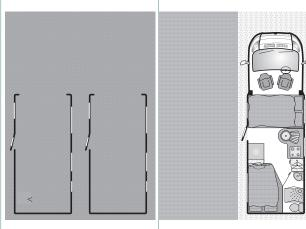


Cab battery isolation switch to prevent discharge in storage, fitted as standard

### E500 Series Specifications

#### E520 E540 E562







ssible Laden Mass (A Mass in Running Order (E Maximum User Payload (A-E Essential Habitation Equipme Thermal Grade Insulat Or Front Nearside Sing And Front Offside Sing Rear Doub

	Standard	Optional	Standard	Optional	Standard	Optional
ne	130	150 Auto	130	150 Auto	130	150 Auto
ty	2287cc	2287cc	2287cc	2287cc	2287cc	2287cc
ər	130bhp @ 3600rpm	150bhp @ 3600rpm	130bhp @ 3600rpm	150bhp @ 3600rpm	130bhp @ 3600rpm	150bhp @ 3600rpm
ıe	320Nm @ 1800rpm	350Nm @ 1500rpm	320Nm @ 1800rpm	350Nm @ 1500rpm	320Nm @ 1800rpm	350Nm @ 1500rpm
le	Low Line		Low Line		Low Line	
se	4.04m /13' 3"		4.04m /13' 3"		4.04m /13' 3"	
	1		1		1	
r) s) )*	2		2		4	
)*	7.04m / 23' 1"		7.04m / 23' 1"		7.04m / 23' 1"	
d)	2.35m / 7' 9"		2.35m / 7' 9"		2.35m / 7' 9"	
d) k) A)	2.77m / 9' 1"		2.77m / 9' 1"		2.77m / 9' 1"	
۹)	3500kg		3500kg		3500kg	
	3190kg	3207kg	3130kg	3147kg	3125kg	3142kg
3)	310kg	293kg	370kg	353kg	375kg	358kg
nt	9kg		9kg		9kg	
n	THREE		THREE		THREE	
ht	2000kg		2000kg		2000kg	
ht	5500kg		5500kg		5500kg	
le			208cm x 181cm/133cm / 6'10" x 5'11"/4'4"		208cm x 123cm/105cm / 6'10" x 4'0"/3'5"	
le le le			193cm x 71cm / 6'4" x 2'4"			
			181cm x 71cm / 5'11" x 2'4			
le	208cm x 178cm / 6'10" x 5'10"				190cm x 130cm / 6'3" x 4'3"	
le	186cm x 71cm / 6'1" x 2'4"					
le	178cm x 71cm / 5'10" x 2'4"					

# You can be reassured when you buy a Bessacarr Motorhome that they all come with the following market leading features

Rear Offside Sind

#### Bessacarr Plus Points

- > European Whole Vehicle Type Approval ensures compliance with strict weight, dimensions and safety regulations
- > Cab battery isolation switch to prevent discharge in storage
- > Driver and passenger airbags
- > Concertina windscreen blind and side window blinds > Cab carnet (removable)
- > Heavy duty rear chassis members ready for optional towba
- > Spare wheel and tyre
- > One-piece, 5000 Series marine grade
- aluminium side-walls finished in white > Full GRP rear panel with high-level brake light and camera housing
- > Key fob operated remote central locking of cab doors and entrance door
- 44mm 'sandwich' floor with Xyligen treated WBP plywood and Styrofoam insulation core

#### Additional features

#### Chassis-Cab

- > New: Fiat Euro5 130bhp, 2.3 litre engine - 9% improvement in fuel economy.
- 7% lower CO, emissions than Euro4 130bhp engine (E520, E540, E562, E564)
- > New: Fiat Euro5 150bhp, 2.3 litre Variable Geometry Turbo engine - similar fuel consumption to 130 bhp but stronger performance
- (E572, E582 and E584)

- > Strong redwood body and floor framing impregnated to resist moisture and fungal attack
- > Fixing points for rear-mounted cycle rack
- > 12 volt exterior power point for pump filling of
- water tank (pump not supplied)
- > Roof and wiring prepared for solar panel
- > Easy-access eve-level consumer unit > Dual fuel hob with 800W electric hotplate and
- 3 gas burners > Digital control Smart Energy Selection fridge
- > Granite-look GRP kitchen sink
- > High impact, scratch resistant floor lino
- > Concertina action door flyscreen
- > Removable carpets in living area
- > Push-button locks on overhead locker doors
- > New: Fully integrated factory-fit Radio/CD/MP3 player with switch-off timing adjustable up to
  - > New: Factory-fitted Burr wood effect dashboard trim
  - > Extra wide rear track

3 hours

- > Driver and passenger seats both with: Swivels
- Height and rake adjustment
- Two armrests Fully upholstered covers
- Base surrounds

- > ABS brakes
- > EBD (electronic brake force distribution)
- > Immobiliser with rolling code
- > Variable power steering
- > Electric operated and tinted cab windows
- > Electrically adjusted and heated wing
- mirrors fitted with direction indicators
- > Headlamp height adjustment > Adjustable steering wheel position
- > Lockable (laptop PC size) central storage box
- > Two 12V power sockets (inc lighter socket)

#### Body and Exterior equipment

- > Fiat/AL-KO low line chassis with wide track giving superior ride and handling
- > Double glazed cab sunroof with adjustable
- pleated blind > Full length recessed awning
- > Integrated longitudinal roof bars (load carrying cross bars and ladder optional)
- > Strong extruded aluminium skirts
- > Strong new window-line graphics > LED marker lights
- Entrance door with new smooth action twopoint locking system, pleated easy action flyscreen and window
- > Service door for underseat/bed storage > 34mm sandwich construction GRP roof
- > Front bumper finished in body colour
- > LED awning light
- > Compartment for two 7kg gas bottles with fitted butane/propane regulator and propane hose

#### Living Area

- - all windows

  - optional scheme in stain resistant, easyclean Impala fabric
  - > Bed mattresses and lounge bench seat cushions supported by beech slats for extra comfort

  - > Seat backrest ventilation boards
  - Heating and Plumbing > Free-standing table with dedicated storage location (except E564 and E584)

  - > Midi-Heki skylight with flynet and adjustable blind
  - > Domestic style mortice locks on washroom and wardrobe doors
  - > Removable stepwell mat > Smoke alarm
  - > New: Carbon monoxide alarm

#### Kitchen

- > 175 litre automatic energy selection fridge/freezer > Mini-Heki skylight with flynet and
- adjustable blind > Lower level built-in microwave oven with digital controls
- > Back-lit acrylic splash back
- > Granite-look GRP kitchen sink with removable drainer and dedicated storage

- > Ergonomically shaped rear travelling seats (E564 and E584)
- > New: 'Italian Ash' woodgrain
- > Cassette flyscreens and pleated blinds on
- > Entrance doorway grab-handle
- > New: 'Dover' standard fabric scheme and
- > Swift Group 'spaceframe' locker construction
- > Scatter cushions
- > New: Alde dual fuel radiator central heating and water heating with daily programming Heated towel rail also fitted in E540, E572, > Wall mounted table in E564 and E584 E582, E584
  - - and thermal insulation (for sub-zero ambient temperatures)
      - > Truma 'Drivesafe' regulator for en-route operation with connection hose for propane > 94 litre under-floor, insulated fresh water tank
      - with level sensor > Pressurised fresh water system with selfpriming pump
      - > 100 litre waste water tank with level sensor > Large bore rigid waste pipes (optionally
      - Electrical

E564

130

2287cc

3222kg

478kg

4.04m /13'

7.04m / 23' 1"

2.35m / 7' 9"

2 77m / 9' 1"

9kg

THREE

2000ka

208cm x 115cm/105cm / 6'10" x 3'9"/3'5"

190cm x 130cm / 6'3" x 4'3"

> Food grade nylon chopping board with

> Thermostatic oven and separate grill

> Dual fuel hob with 800W electric hotplate

> Shower cubicle or fully lined shower area

> Lower cupboard with built-in washbasin

> Overhead storage locker (except E540)

> Thetford C250 swivel cassette toilet with

> Chrome finish brass shower and mixer taps

dedicated storage

flame failure protection

Washroom

electric flush

> Skylight with flyscreen

150 Auto

2287cc

> Mains 230V supply via easy-access eye-level consumer unit to sockets, fridge, microwave oven, combi-boiler and battery charger, transformer



150 Auto

2287cc

- > 25amp charger/transformer for leisure batteries > 95 amp-hour (Dir 2006/66/EC) leisure battery > Chrome finish brass pillar tap with long spout
- in underfloor compartment (Space for 2nd battery, not supplied) and 3 gas burners with electronic ignition and > 5 mains 230V sockets in E520, E572, E582, E584; 4 in E540, E562, E564
  - > Easy to use 12V control panel over doorway with touch controls for:
  - Vehicle/Leisure battery selection
  - Tank heaters (optional) Tank levels display

E572

150

2287cc

3335ka

4.40m /14' 5

7.71m / 25' 3"

2.35m / 7' 9"

2 77m / 9' 1'

9kg

THREE

2000ka

208cm x 123cm/105cm / 6'10" x 4'0"/3'5"

189cm x 71cm / 6'2" x 2'4"

189cm x 71cm / 6'2" x 2'4"

- Vehicle and leisure battery state
- > Ultra low energy lighting system:-
- LED spotlights and downlighters - Over-locker low-wattage ambient lighting
- Adjustable LED cab reading lights - Low-level night lights (operable when
- travelling) > Power supply for satellite dish installation
- > 25 metre mains hook-up cable > Grade 3 classification (EN 1646-1) for heating > TV station with flatscreen bracket 230V, 12V
  - supply and co-ax link to outside connector > Ultra low energy lighting system for greater

Options

E582

150

2287cc

3280kg

Low Line

4.40m /14' 5

7.71m / 25' 3"

2.35m / 7' 9'

2 77m / 9' 1"

9kg

THREE

2000kg

208cm x 105cm / 6'10" x 3'5"

188cm x 133cm / 6'2" x 4'4"

150 Auto

2287cc

- > Comfort-Matic automatic gearbox with 150bhp, 2.3 litre engine (only available in conjunction with Elegance Pack)
- 'Impala' stain-resistant, easy-clean seating fabric with soft nubuck texture

# > Special value Elegance Pack with:

- Upgraded radio/CD player with Bluetooth mobile phone connectivity, USB iPod/MP3 device connection and steering
- wheel controls Dashboard mount and audio connection for
- customers' Tom Tom SatNav Twin view colour reversing camera allowing
- use en-route Cab air-conditioning
- Cruise control

### Winter Pack with:

- Fresh and waste water tank heaters
- Waste pipe insulation - Fridge vent covers

#### of fluids required for safe and proper functioning of habitation equipment c) optional equipment (items available from

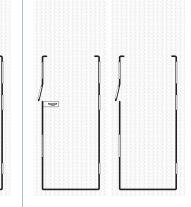
above the standard specification d) personal effects (those items not effected by the above) 2. The Mass in Running Order is the mass of the unladen vehicle including a 75kg allowance for the driver plus engine

the manufacturer over and

tank & gas capacity. 3. Please take care to ensure that you have allowed for the masses of all items you intend to carry in the motor caravan, e.g. Passengers, optional equipment, esse habitation equipment and personal effects. such as clothing, food, pets, bicycles,

coolants and 90% of the fuel tank / water

- sailboats, sports equipment etc. 4. Gross Train Weight must not be exceeded. Please consult your dealer for more detailed towing information.
- 5. Rear double bed sizes quoted on E520 with optional wrap round seating. F540 (front nearside single) are sized with loose cab seat infill which extends the bed length



4.40m /14' 5'

7.71m / 25' 3"

2.35m / 7' 9"

2 77m / 9' 1"

9kg

THREE

2000kg

208cm x 115cm/105cm / 6'10" x 3'9"/3'5"

188cm x 133cm / 6'2" x 4'4"

For Optional Roof Ladder (Add 100mm)

downgraded to 3500kg with the removal

The MTPLM on the E564 can be

of one rear seat belt prior to the first

registration. Consult your dealer for

The Maximum User Payload includes:

a) conventional load (this is the allowance

b) essential habitation equipment (items

further information.

for passengers)

150 Auto

2287cc

150

2287cc

3345kg

E584