



















About Swift Talk...
Swift Talk is Swift Group's dedicated social media site where members can seek advice, upload videos, photos and create their own social groups.

Swift Group staff monitor the forum and answer questions daily, providing invaluable help and support where they can to customers.





SACARR E400 Features All Bessacarr motorhomes come with an impressive array of features.

Bessacarr Plus Points You can be reassured when you buy a Bessacarr Motorhome that they all come with the following market leading features

- European Whole Vehicle Type Approval ensures compliance with strict weight, dimensions and safety regulations
- · Cab battery isolation switch to prevent discharge in storage
- Driver and passenger airbags
- · Concertina windscreen blind and side window blinds
- · Cab carpet (removable)
- Heavy duty rear chassis members ready for optional towher
- Fiat 'Fix and Go' puncture repair and tyre inflation kit
- One-piece, 5000 Series marine grade aluminium side-walls finished in white
- Full GRP rear panel with high-level brake
- light and housing for optional camera Key fob operated remote central locking
- of cab doors and entrance door
- 44mm 'sandwich' floor with WBP
- plywood and Styrofoam insulation core
- Strong redwood body and floor framing
- · Fixing points for rear-mounted cycle rack
- 12V exterior power point for pump filling
- of water tank (pump not supplied) Roof and wiring prepared for solar
- panel installation easy-access eye-level consumer unit • Dual fuel hob with 800W electric
- hotplate and 3 gas burners
- New Dometic 8-Series fridge with automatic energy selection
- Granite-look GRP kitchen sink
- High impact, scratch resistant floor lino · Sprung interior fixed bed mattress
- Lounge seat and bed tops with sprung
- support for easy access
- · Concertina action door flyscreen
- Removable carpets in living area
- · Push-button locks on overhead locker

AL-KO

ride and handling.

1.07

 New Thatcham approved tracker fitted as standard

Additional features

Chassis-Cab

- Fiat Euro 5 130bhp 2 3 litre engine
- 9% improvement in fuel economy, 7% lower CO₂ emissions than Euro 4 130bhp engine
- · Dashboard design with fully integrated factory-fit Radio/CD/MP3 player with switch off timing adjustable up to 3 hours
- Uprated front suspension with higher ride height and comfortable handling
- Rear axle anti-roll bar
- Driver and passenger seats in E412, E452, F454 and F444 with:
- Position, height and rake adjustment
- Two armrests Fully upholstered covers
- Base surrounds
- Driver and passenger seats in E462, E464, E434 and E496 with:
- Position and rake adjustment (driver's seat also has height adjustment)
- Fully upholstered covers
- Base surrounds
- ABS brakes • EBD (electronic brake force distribution)
- · Immobiliser with rolling code
- · Variable power steering
- · Electric operated and tinted cab windows · Electrically adjusted and heated wing mirrors fitted with direction indicators
- · Headlamp height adjustment
- Adjustable steering wheel position
- · Lockable (laptop PC size) central storage box
- Two DIN sockets

Body and Exterior equipment

- Five Low line models with a sleek low-line profile housing large overcab locker set in smart moulded facia
- Three High line models with a spacious luton housing a large, comfortable lift-up luton bed, gas strut assisted.
- New Dynamic graphics
- · Roof capping rails join the front GRP overcab to the GRP back panel for a fully integrated look
- · GRP moulded skirts

The two largest E400 models come with the benefit of All models have the Truma Combi boiler for dual

payload, a more rigid construction and car standards of panel, exclusive to Swift.

the AL-KO low line chassis as standard. Building on this powered hot water and blown air heating which is

chassis gives the advantage of lower weight giving extra controlled by a programmable, touch screen control

- · Gloss white finished front bumper
- · Stepwell for easy access
- Electrically operated single entrance step with buzzer warning and automatic retraction
- Service door for underseat/bed storage

- Underfloor storage bin (E452, E454 and E462)
- New Rear Stowage access door (E496)
- · Double glazed opening windows with night-latch ventilation
- New LED awning light
- · 32mm sandwich construction walls with high density styrene core and one-piece aluminium skin
- 32mm sandwich construction roof with high density styrene core and one-piece aluminium skin
- . Compartment for two 7kg gas bottles with fitted butane/propane regulator and propane hose
- . New Al -KO long wheel base chassis highline conversion of E444 and E496

Living Area

- · 'Italian Ash' wood grain
- New 'Sheridan' standard fabric scheme and optional scheme in stain resistant, easyclean Impala fabric
- · Lap and diagonal seat belts on all designated
- passenger seats
- Swift Group 'spaceframe' locker construction · Bed mattresses and lounge bench seat cushions supported by beech slats for extra comfort
- Seat backrest ventilation boards
- New Free-standing table with dedicated. storage location. Travelling seating has folding table and rotating extension (E444
- Midi-Heki skylight with flynet and adjustable blind
- Multi-directional clear rooflight with pleated
- flyscreen and blind · Cassette flyscreens and blinds on all windows . Two luton windows in high line models for
- good light and ventilation Domestic style mortice locks on washroom and wardrobe doors
- Removable aluminium ladder to the over-cab bed (High-line models)
- Fitted rubber mat in entrance step well Smoke alarm
- Carbon monoxide alarm
- New Ergonomically shaped rear travelling seats E434, E444, E454 and E496 Kitchen
- New Dometic 8-Series, 96 or 110 litre automatic energy selection fridge with removeable freezer compartment

- Full oven, separate grill and dual fuel hob with 800W electric hotplate and 3 gas burners with electronic ignition and flame failure protection
- · Glass hob lid with safety cut-out feature
- Built-in microwave oven with digital controls
- Granite-look GRP kitchen sink and removable drainer with dedicated storage
- New Acrylic splash back Food grade nylon chopping board with
- dedicated storage

· Chrome finish brass pillar tap with long spout

- Washroom New Washroom designs with tip up bowl (Not in E444, E452 and E454)
- 35mm thick door
- · Plastic lined shower area
- · Folding doors to create dry area for toilet. towels etc.
- Lower cupboard with built-in washbasin (E452, E454 and E444)
- Thetford cassette toilet with electric flush and 18 litre wheeled tank
- · Chrome finish brass shower and mixer taps Multi-directional clear rooflight with pleated flyscreen and blind (except E464 which has

Heating and Plumbing

an extractor)

- Grade 3 classification (EN 1646-1) for heating and thermal insulation (for sub-zero ambient temperatures)
- New Truma Combi 4 Combi boiler with gas and electric blown air heating and hot water with touch screen control
- Truma "Drivesafe" regulator for en-route use of heating and water heating
- 90 litre under-floor, insulated fresh water tank with level sensor (94 litre E462 and E464) · Pressurised fresh water system with self-
- priming pump 68 litre waste water tank with level sensor (60 litre E462 and E464)
- Butane/propane regulator and connection hose for propane

Electrical

TRACKER,

- Mains 230V supply via easy-access consumer unit to sockets, fridge, microwave oven, heater, water heater and battery charger/transformer
- · 25amp charger/transformer for leisure

All 2013 E400s are fitted with a Thatcham Approved

Tracker Retrieve system as standard. Recognised

by all UK Police forces, the unit is self-powered and

comes with an initial 3 month subscription which can be

extended to 5 years on a single competitive payment.

- 95 amp-hour (Dir 2006/66/EC) leisure battery in underfloor compartment (Space for 2nd battery, not supplied)
- Five 230V sockets in E444, E452, E454 and E496; four in E412, E434, E462 and E464
- · Easy to use 12V control panel over doorway with touch controls for:
- Vehicle/Leisure battery selection and display of:
- Tank heaters (optional) Tank levels
- Vehicle and leisure battery state
- New enhanced ultra low energy lighting
- LED spotlights and downlighters
- Over-locker low-wattage ambient lighting
- Low-level night lights (operable when travellina)
- · Power supply for satellite dish installation
- 25 metre mains hook-up cable
- TV station with flatscreen bracket 230V. 12V supply and co-ax link to outside connector Options

New Comfort-Matic automatic gearbox with Fiat Euro 5 130bhp, 2.3 litre Variable Geometry Turbo engine (only available in

- conjunction with Driver's Pack) · Special value Drivers Pack with: - Upgraded radio/CD player with Bluetooth mobile phone connectivity, USB iPod/ MP3 device connection and steering wheel
- controls - Twin view colour reversing camera allowing
- use en-route - Factory-fitted 'Techno' silver dashboard trim - Cab air-conditioning

- Cruise control

- Winter Pack with: - Fresh and waste water tank heaters
- Waste pipe insulation - Fridge vent covers
- · Full length roll-out awning • 'Impala' stain resistant, easy-clean fabric


swiftgroup.co.uk

































- 1. Heavy duty rear chassis members ready for optional towbar
- 2. Driver and passenger airbags
- 3. Dashboard design with fully integrated factory-fit Radio/CD/MP3 player (picture shows Drivers pack with Techno' silver dashboard)
- 4. Pleated window and one-piece cab side blinds for shade and privacy
- 5. New Truma Combi boiler with gas and electric blown air heating and hot water with touch screen control and drive safe regulator for en-route use
- 6. Cab battery isolation switch to prevent discharge in storage
- 7. New Washroom design with a stylish fold-away basin creating more space for showering (most models) 8. New Stylish locker design with contrasting cream inlay and chrome
- 9. Lower level built-in microwave oven with digital controls
- overlocker ambient lighting, LED spotlights and new low level night lights 11. New Digital control Dometic fridge with

10. Ultra low energy lighting with new

12. Easy access consumer unit

fittinas

- 13. Twin view colour reversing camera allowing en-route use (part of Drivers pack) 14. Seat bases with spaceframe
- 15. Useful underfloor stowage (model specific)

space for larger items

construction, full front access and

08

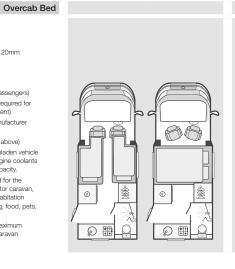
removable freezer compartment



E412



- * For optional roof ladder add 60mm to length and 120mm to Low Line height.
- ** Estimated weights
- 1. The Maximum User Payload includes:
- a) the conventional load (this is the allowance for passengers)
- b) essential habitation equipment (items and fluids required for safe and proper functioning of habitation equipment) c) optional equipment (items available from the manufacture
- over and above the standard specification) d) personal effects (those items not covered by the above)
- The Mass in Running Order is the mass of the unladen vehicle including a 75kg allowance for the driver plus engine coolants and 90% of the fuel tank, water tank and gas capacity.
- 3. Please take care to ensure that you have allowed for the masses of all items you intend to carry in the motor caravan, e.g. passengers, optional equipment, essential habitation equipment and personal effects, such as clothing, food, pets, bicycles, sailboards, sports equipment etc.
- 4. Warning under no circumstances should the maximum technical permissible laden mass of this motor caravan be exceeded.





E434

ХХ

2287cc

96kW @ 3600rpm

320Nm @ 1800rpm

Low line

3.00m / 9'10"

6.00m / 19'8"

2.24m / 7'4"

3300ka

THREE

1600kg

4900kg

1.87m x 0.70m / 6'2" x 2'4"

2.04m x 1.30m / 6'8" x 4'3"

2942kg

2925kg

Rear Double

Rear Nearside Single

Rear Offside Single

E444

130

3190kg

2287cc

96kW @ 3600rpm

320Nm @ 1800rpm

Low line

4.48m / 14'8"

7.80m / 25'7"

2.24m / 7'4"

4250ka

THREE

2000kg

6000kg

* * * * *

Optional Standard Optional Standard

130 130 Auto

2287cc

96kW @ 3600rpm

320Nm @ 1800rpm

High line

3.45m / 11'4'

6.58m / 21'7'

2.24m / 7'4"

3500ka

3128kg 3145kg

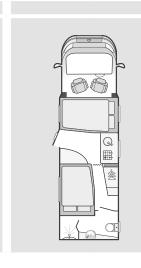
THREE

1600kg

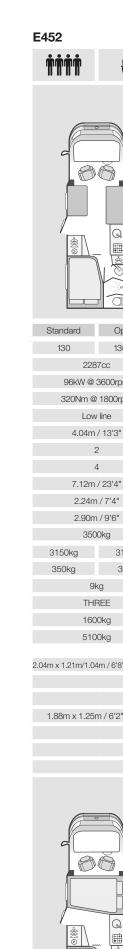
5100kg

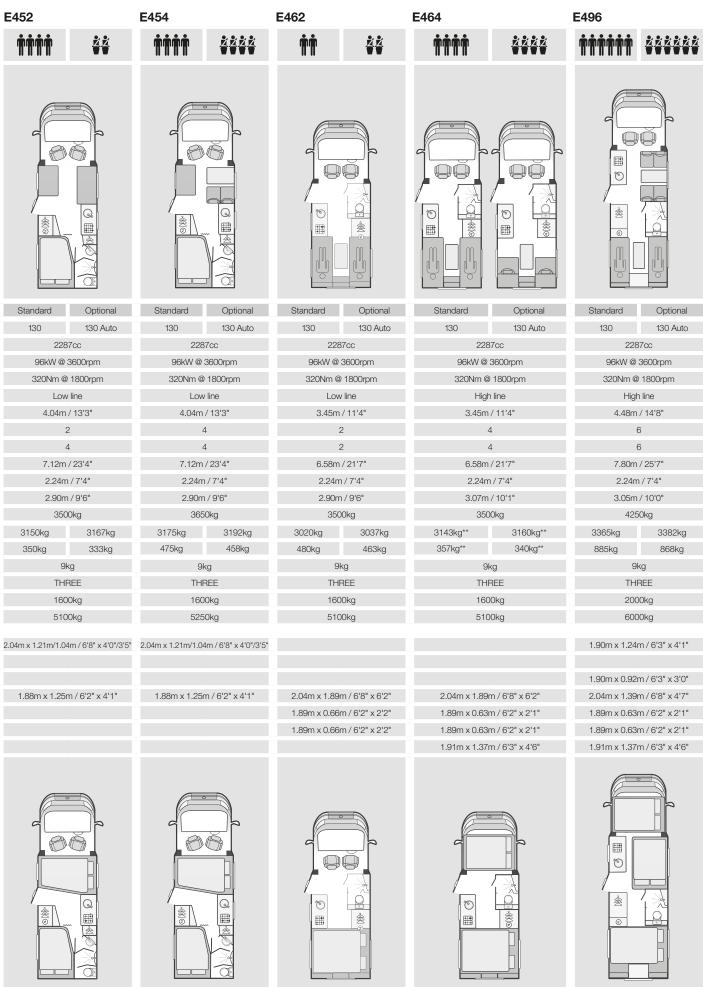
1.88m x 0.66m / 6'2" x 2'2"

1.88m x 0.92m / 6'2" x 3'0"
































The Alde heating and hot water system, still unique in this price bracket, has a new touch screen control system, exclusive to Swift, and the Winter Pack option makes the E500 suitable for year round use.

All models have an AL-KO chassis conversion, normally only associated with more expensive motorhomes, and with upgraded 8-Series 190 litre Dometic fridges with removable freezer compartment leading a range of other improvements the E500 continues to set the pace.

E500 Features

All Bessacarr motorhomes come with an impressive



Bessacarr Plus Points

You can be reassured when you buy a Bessacarr Motorhome that they all come with the following market leading features

- European Whole Vehicle Type Approval ensures compliance with strict weight, dimensions and safety regulations
- · Cab battery isolation switch to prevent discharge in storage
- Driver and passenger airbags
- Concertina windscreen blind and side
- · Cab carpet (removable)
- · Heavy duty rear chassis members ready for optional towbar
- Spare wheel and tyre
- One-piece, 5000 Series marine grade aluminium side-walls finished in white
- Full GRP rear panel with high-level brake light and camera housing
- Key fob operated remote central locking
- of cab doors and entrance door
- · 44mm 'sandwich' floor with WBP plywood and Styrofoam insulation core
- Strong redwood body and floor framing
- Fixing points for rear-mounted cycle rack
- 12 volt exterior power point for pump filling of water tank (pump not supplied)
- Roof and wiring prepared for solar panel
- · Easy-access eye-level consumer unit
- Dual fuel hob with 800W electric hotplate and 3 gas burners
- New Dometic 8-Series fridge with
- automatic energy selection Granite-look GRP kitchen sink
- High impact, scratch resistant floor line
- · Concertina action door flyscreen
- · Removable carpets in living area
- · Push-button locks on overhead locker doors
- New Thatcham approved tracker fitted

Additional features Chassis-Cab

- Fiat Euro 5 130bhp 2 3 litre engine
- 9% improvement in fuel economy 7% lower CO₂ emissions than Furo 4 (E520, E540, E562, E564)
- Fiat Euro 5 150bhp, 2.3 litre Variable Geometry Turbo engine
- similar fuel consumption to 130bhp but stronger performance (E572, E582 and F584)
- Fully integrated factory-fit Radio/CD/MP3 player with switch-off timing adjustable up to 3 hours
- Factory-fitted Burl wood effect dashboard
- Extra wide rear track
- Driver and passenger seats both with:
 - Height and rake adjustment
- Fully upholstered covers
- ABS brakes
- EBD (electronic brake force distribution)
- · Immobiliser with rolling code · Variable power steering
- · Electric operated and tinted cab windows Electrically adjusted and heated wing mirrors
- fitted with direction indicators
- Headlamp height adjustment · Adjustable steering wheel position
- Lockable (laptop PC size) central storage
- Two 12V power sockets (inc lighter socket)
- Body and Exterior equipment • Fiat/AL-KO low line chassis with wide track
- giving superior ride and handling
- Double glazed cab sunroof with adjustable pleated blind Full length recessed awning
- Integrated longitudinal roof bars (load)
- carrying cross bars and ladder optional)
- Strong extruded aluminium skirts
- New GRP edge trim
- Strong window-line graphics LED marker lights
- Service door for underseat/bed storage • 34mm sandwich construction GRP roof
- Front bumper finished in body colour
- New LED awning light
- Compartment for two 7kg gas bottles with fitted butane/propane regulator and propane hose

Living Area Ergonomically shaped rear travelling seats

- - · 'Italian Ash' woodgrain
- (E564 and E584) Cassette flyscreens and pleated blinds on all windows
 - Entrance doorway grab-handle 'Dover' standard fabric scheme and optional
 - scheme in stain resistant, easy-clean İmpala fabric
 - · Swift Group 'spaceframe' locker construction
 - Bed mattresses and lounge bench seat cushions supported by beech slats for extra comfort
 - Bolster cushion
 - · Seat backrest ventilation boards
 - Free-standing table with dedicated storage location (except E564 and E584)
 - Wall mounted table in E564 and E584
 - Midi-Heki skylight with flynet and adjustable blind
 - Domestic style mortice locks on washroom. and wardrobe doors
 - · Removable stepwell mat
 - Smoke alarm
 - Carbon monoxide alarm

- New Dometic 8-Series 190 litre fridge/freezer with automatic energy selection
- · Mini-Heki skylight with flynet and adjustable
- · Lower level built-in microwave oven with digital controls
- · Back-lit acrylic splash back
- Granite-look GRP kitchen sink and removable drainer with dedicated storage
- Food grade nylon chopping board with
- Chrome finish brass pillar tap with long spout Thermostatic oven and separate grill
- Dual fuel hob with 800W electric hotplate and 3 gas burners with electronic ignition and flame failure protection

Washroom

- Shower cubicle or fully lined shower area
- . Lower cupboard with built-in washbasin
- Overhead storage locker (except E540) . Thetford C250 swivel cassette toilet with
- . Chrome finish brass shower and mixer taps · Skylight with flyscreen

Heating and Plumbing

- Alde dual fuel radiator central heating and water heating with daily programming, **new** LCD control panel and 1kW, 2kW and 3kW
- · Heated towel radiator also fitted in E540, F572, F582 and F584
- Grade 3 classification (EN 1646-1) for heating and thermal insulation (for sub-zero ambient temperatures)
- · Truma 'Drivesafe' regulator for en-route operation with connection hose for propane
- 94 litre under-floor, insulated fresh water tank with level sensor
- · Pressurised fresh water system with selfprimina pump
- . 100 litre waste water tank with level sensor

Large bore rigid waste pipes (optionally)

Flectrical

- Mains 230V supply via easy-access eve-level consumer unit to sockets, fridge, microwave oven, combi-boiler and battery charger/ transformer
- 25amp charger/transformer for leisure
- 95 amp-hour (Dir 2006/66/EC) leisure battery in underfloor compartment (space for 2nd battery, battery not supplied)
- 5 mains 230V sockets in E520, E572, E582 and E584: 4 in E540, E562 and E564)
- · Easy to use 12V control panel over doorway with touch controls for:
- Vehicle/Leisure battery selection
- Tank heaters (optional) - Tank levels display
- Vehicle and leisure battery state
- · Ultra low energy lighting system:-
- LED spotlights and downlighters
- Over-locker low-wattage ambient lighting
- Adjustable LED cab reading lights - Low-level night lights (operable when
- Power supply for satellite dish installation
- 25 metre mains hook-up cable
- TV station with flatscreen bracket 230V, 12V supply and co-ax link to outside connector

Options

- · Comfort-Matic automatic gearbox with
- New Comfort-Matic automatic gearbox with 130bhp, 2.3 litre engine E520, E540, E562 and F564 (only available in conjunction with
- 'Impala' stain-resistant, easy-clean seating

· Special value Elegance Pack with:

- Upgraded radio/CD player with Bluetooth mobile phone connectivity, USB iPod/ MP3 device connection and steering wheel
- Twin view colour reversing camera allowing

- Fridge vent covers

Find a model

To find an F500 display model visit

swiftgroup.co.uk



- 150bhp, 2.3 litre engine (only available in conjunction with Elegance Pack)
- Elegance Pack)
- fabric with soft nubuck texture
- controls
- Cab air-conditioning
- Cruise control
- Winter Pack with:
- Fresh and waste water tank heaters - Waste pipe insulation




















- 1. Fiat/AI -KO lowline chassis with wide 6. New 8-Series Dometic 190 litre track giving superior ride and handling
- and factory fitted Burl wood effect dashboard trim 3. Twin view colour reversing camera allowing en-route use

2. Dashboard design with fully integrated factory-fit Radio/CD/MP3 player

- (part of Elegance pack) 4. Alde radiator central heating with daily programming, New LCD touch screen control and drive safe regulator for enroute use
- 5. Heated towel radiator in washroom (model specific)
- automatic energy selection fridge/ 7. Granite effect GRP sink with removable
- drainer co-ordinated with the worktops 8. Ultra low energy lighting system including, over locker ambient lighting,
- adjustable cab reading lights 9. Lower level built-in microwave oven with digital controls
- adjustable pleated blind
- 12. Pleated window and one-piece cab side blinds for shade and privacy 13. Seat tops with gas struts for easy

access to storage

- 11. Easy access eye level consumer unit

LED spotlights, low level night lights and

14. Roll out canopy awning 15. Cab battery isolation switch to prevent discharge in storage

16 |

10. Double glazed cab suproof with

- AL-KO All E500 models come with the benefit of the AL-KO
- low line chassis as standard. Building on this chassis gives the advantage of lower weight giving extra payload, a more rigid construction and car standards of ride and handling.



The Alde heating and hot water system fitted as standard in all E500 models now features an exclusive, easy to use touch screen pad for operation and can be programmed over 24 hours. Some models also benefit from a heated towel radiator in the washroom.



All 2013 E500s are fitted with a Thatcham Approved Tracker Retrieve system as standard. Recognised by all UK Police forces, the unit is self powered and comes with an initial 3 month subscription which can be extended to 5 years on a single competitive payment.







- c) optional equipment (items available from the manufacturer over and above the standard specification)
- d) personal effects (those items not covered by the above)
- 2. The Mass in Running Order is the mass of the unladen vehicle including a 75kg allowance for the driver plus engine coolants and 90% of the fuel tank, water tank and gas capacity.
- 3. Please take care to ensure that you have allowed for the masses of all items you intend to carry in the motor caravan, e.g. passengers, optional equipment, essential habitation equipment and personal effects, such as clothing, food, pets, bicycles, sailboards, sports equipment etc.
- 4. Warning under no circumstances should the maximum technical permissible laden mass of this motor caravan
- † With this vehicle configuration it will be necessary to reduce the payload carried inside the van when towing a trailer at maximum trailer weight to ensure that the Maximum Gross Train Weight and maximum axle loads are not exceeded.



