

WWW.SWIFTGROUP.CO.UK

This brochure does not constitute an offer by Swift Group Limited (Swift). Swift reserves the right to alter specifications and prices at any time as materials and conditions demand. Distributors and dealers sell Swift products on their own account and not as agents of Swift. Accordingly, they have no authority to bind Swift or to make any representation or undertaking whatsoever on behalf of Swift. All props are for photographic purposes only and are not included in the specification. Issued August 2013





SPRITE

2014 model range



Memorable Smiles Since 1949



TECHNICAL INNOVATION

A SMART MOVE WITH MODERN CONSTRUCTION

As the UK's leading leisure vehicle manufacturer, the Swift Group undertakes what is probably the most extensive research and testing program in the industry and we are constantly looking at new and better ways to construct our products. SMART is our new intelligent construction system that is being launched across our entire touring caravan range.

SMART is based on proven technology and provides a Strong timber-less body frame with Modern desirable looks and a leading Aerodynamic shape that is highly Resilient to moisture, all wrapped up in a caravan that has undergone the most comprehensive Testing.



Carefully developed, the new system has only been introduced once we were satisfied that it was truly fit for purpose.

Computer numerically controlled (CNC) cutting is used in the manufacturing process to provide accuracy and consistency time after time, to produce a high quality engineered product designed to give you a lifetime of SMILES.

For more details see Swift TV or the website.







Back in 1949, Sam Alper developed the first Sprite caravan and since then Sprite has remained the name everyone associates with style, lightweight and affordable – the ideal first new caravan.

Built by the Swift Group, Sprite models are manufactured to the same high standards as Swift's more expensive ranges and now benefit from an upgraded Truma Combi-Boiler which provides faster, more efficient heat up.

With stylish new graphics and soft furnishings they have the feel of much more expensive ranges and come in a wide range of layouts and options to enable you to tailor the specification to match your budget.







market leading features:

- European Whole Vehicle Type Approval ensures compliance with strict weight, dimension and safety regulations
- . EN1645 Grade 3 classification for heating and therma
- New Strong, moisture proof 'PURe' Polyurethane timberless framed body shell
- 1.95m (6'5") headroom
- One-piece, 5000 Series marine grade aluminium sidewalls
- Higher tyre rating a minimum of 150kg extra load margin at 130kph (law permitting)
- Step-on hitch cover for easy access to clean front
- . New High security locks with convenient one key operation for all locks
- Upgraded Dual fuel heating with Truma Combi 4 Boiler (1.8kW electric / 4kW gas / 3.8kW combined) with New digital control panel ((Combi 6 Boiler (1.8kW) electric / 6kW gas / 5.8kW combined) in Major 6, Major 6TD, Quattro EW and Quattro FB))
- TV station with 230V, 12V and aerial sockets
- Bed make-up system with slats retained on track (model specific)
- · Seat bases with spaceframe construction, full front access and space for larger items
- · Front chest of drawers with convenient slide-out extending top (model specific)
- Dining table suitable for full-size place settings
- Positive overhead locker catches for secure loading
- 3 burner gas hob with electronic ignition.
- . High flow rate in-board pump with chrome finish brass taps for reliable, high performance water supply
- New Ecocamel shower hose and head uses less water while giving a powerful shower
- · New French Oak effect, high impact, scratch resistant floor lino
- Thatcham approved TRACKER Retrieve fitted as standard

Exterior

- · Fuel saving aerodynamic front in closed-mould GRP with wide front door
- New Full height moulded rear panel with integrated high level brake light
- Fully bonded roof for extra strength and flatness
- · Semi-recessed body colour awning rail both sides
- New Champagne and graphite exterior graphics

- Overall body width 2.25m/7'4½"
- AL-KO galvanised steel chassis with Euro-axle
- AL-KO Euro overrun device with two-way assisted
- 13-pin 'Jaeger' 12V car connector
- Status 550 directional digital and analogue TV aerial
- Bulkhead mounted regulator suitable for use with either propane or butane bottles
- New Re-Styled fully double-glazed opening windows
- LED awning light
- Exterior two-part door with interior moulded liner.
- · Exterior access battery box with mains electric inlet (battery not included)
- Entrance step
- · 25mm 'sandwich' sidewalls with polystyrene insulation core
- 32mm 'sandwich' roof with polystyrene insulation core
- · 44mm 'sandwich' floor with high rigidity Styrofoam core Fixing points for rear-mounted cycle rack
- Steel spare wheel

Interior

- . New 'Berto' soft furnishing scheme Mali Acacia woodgrain and contrasting mouldings
- Granite effect kitchen sink with removable extension drainer with dedicated storage
- New Kitchen worktop extensions (except Major 6 and Quattro FB)
- · Cutlery drawer on smooth-action steel runners
- Wire basket in kitchen cupboard
- Beech slat seat and bed bases with sprung hinged tops. for extra comfort and easy access
- Midi-Heki roof window with flynet and adjustable concertina blind
- · Cassette flyscreens and blinds on all windows
- · Multi-directional clear rooflights in kitchens and bedrooms
- · Twin curtain track for improved hanging and ease of
- Sprung interior mattresses in fixed bed models
- · Fixed beds with steel bed frames to maximise strength and storage space
- Seat and backrest ventilation boards
- Removable carpets (not washroom)
- · Retained embroidered entrance mat
- · Alarm system (infra-red with tilt sensor and key-fob Thick washroom doors with domestic style locks and operation) handles AL-KO Secure wheel lock
- · Chrome finish crockery rack
- · Wrap-around seating in addition to chest of drawers
- Roof mounted 40W solar panel

Equipment

LED controls

front bulkhead

(model specific)

Safety and Security

Smoke alarm

construction

as standard

Diamond Pack

· Alloy wheels

chassis

wheeled waste tank

Blown air ducted heating

Isolation taps for gas appliances

· 25 metre mains hook-up cable

· Carbon monoxide detector

AL-KO AKS 3004 Stabiliser

New Microwave oven

Two scatter cushions

· Panoramic front sunroof

AL-KO ATC trailer stability control

Factory-fit Options

Dealer-fit Options

· User-friendly 12V control panel with battery selection

Inboard semi-rigid fresh water pipes

Fully protected mains electric system

· Large bore underslung rigid waste pipes

25 Amp switchmode charger/transformer

· Glass hob lid with safety cut-out feature

Thetford 113L fridge with electronic ignition and

. Thetford C260 toilet with electric flush and 18 litre

Gas regulator for Propane and Butane mounted on

Halogen ceiling lights in living and washroom areas

. Four 230V sockets including twin in front shelf 'pod'

Halogen adjustable downlights in lounge/sleeping areas

· CRiS identity number etched to windows and caravan

· Concealed security data chip within caravan

Thatcham approved TRACKER Retrieve fitted

AL-KO Secure wheel lock receiver (two on Quattro)

Door flyscreen with easy concertina action

Radio/CD/MP3 player with iPod connection

Thetford 3 burner hob, oven and separate grill

battery state meter and water pump circuit control

Supagard™ Glamour Shield protection

Exclusive to the Swift Group are the following market leading features



Thatcham approved TRACKER Retrieve system, one of the most effective tracking systems available, recognised by all police forces.



DMACK EcoXtra tyres. The EcoXtra tread pattern is specifically designed to provide low rolling resistance for greater fuel economy.

Swift Group work in close partnership with the lollowing companies to ensure vital elements of their caravans are the best they can be.



Truma develop the heating systems used within the caravans and also carry out cold chamber testing to ensure the Grade 3 standard is



reached for heating and thermal insulation.

AL-KO supply the chassis all Sprite caravans are built on.

the option of the AL-KO ATC trailer control system and the AL-KO AKS 3004 stabiliser to the enhance the towing experience.



Glamour Shield is the UK's alamourshield official provider of Supagard™ paint and fabric protection solutions to the leisure vehicle

industry and the only provider recommended by Swift Group. Supagard™ is only available as an optional extra. Ask your dealer for details.





02


















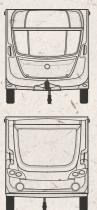


- 02. Exterior locks with one key operation
- 03. Optional Panoramic front sunroof 04. Standard front overhead lockers
- 05. Pull out chest of drawers with convenient front shelf pod (model specific)
- 06. Bed make up system with slats retained on track 07. Seat bases with spaceframe construction, full
- front access and space for larger items 08. Positive locker catches for secure storage on the
- 09. Ventilated microwave oven with digital control and built in at an easily accessible level*
- 10. Stylish and practical granite effect sink with removable drainer and Kitchen worktop extension on selected models
- 11. Thetford 113L fridge with electronic ignition, LED controls and black effect finish
 - 12. Ecocamel shower head and hose which cleverly injects air directly into the water stream so you use less water while experiencing a more powerful shower
- 13. Radio/CD player with iPod connection*
- 4. Upgraded Truma combi-boiler with digital control 15. Door flyscreen with concertina action*

* Part of optional Diamond pack

scheme

Specification

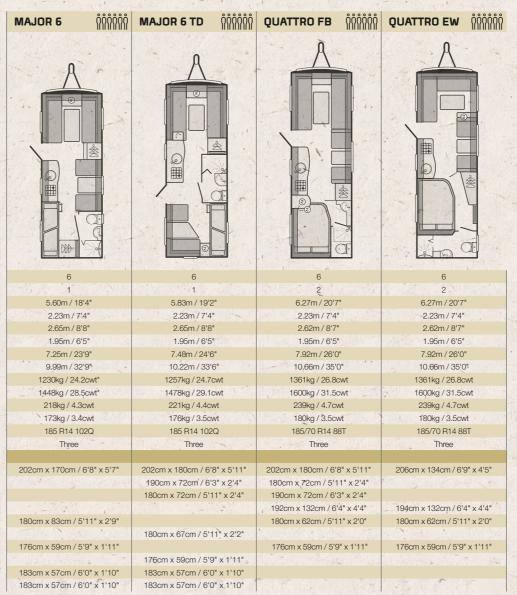




ŮŮ ALPINE 4

MAJOR 4 FB

ALPINE 2



Weights: The method of calculating the Mass in Running Order (MRO) and user payload figures has changed in order to bring it in line with European Vehicle Directives.

Allowances for essential equipment (e.g. gas cylinders) previously allowed for in the user payload are now contained within the MRO. A provision for a leisure battery which used to be within the essential equipment payload has now been included within the personal effects payload allowance.

Although the method of calculation has changed, the overall effect is that the amount of payload available to the customer has remained the same, it is just calculated in a different manner.

Bed Sizes: Please note that the front double bed sizes quoted are for seating configurations without a chest of drawers. The front double bed width for a layout with a chest of drawers fitted, will be reduced by 0.4m (1'4") from that stated.

Awning sizes: Due to varying awning designs and sizes the awning sizes given are approximate only. Specific awning sizes must be confirmed by your dealer or awning manufacturer prior to purchase.

** The dimensions given are approximate due to slight variations in suspension ride heights, loading conditions and tyre pressures.

Customers should verify the actual dimensions of their touring caravan before committing to anything that could be impacted by theses dimensions.













Social Network for Caravan Enthusiasts WWW.SWIFT-TALK.CO.UK

Videos and latest news WWW.SWIFTTV.CO.UK