

2016 Touring Caravan Range

avanté affinity crusader



STRONG I GH & DR



TECHNOLOGY PARTNERS



The most advanced technology used in touring caravan engineering.

The first and only fully-bonded construction system for touring caravans. SoLiD Construction uses a chemical bonding process which is used in Formula 1, aircraft and marine construction.

THE ADVANTAGES OF SOLD





STRONG – Solid Construction means our caravans offer industry leading integrity and rigidity.



LIGHT - Fully bonded construction enables lighter vehicles which improves fuel consumption.

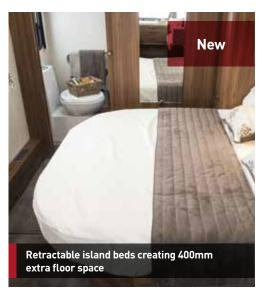


DRY - Waterproof joints and 95% fewer exterior screws create an impenetrable water barrier.





New features & key specifications














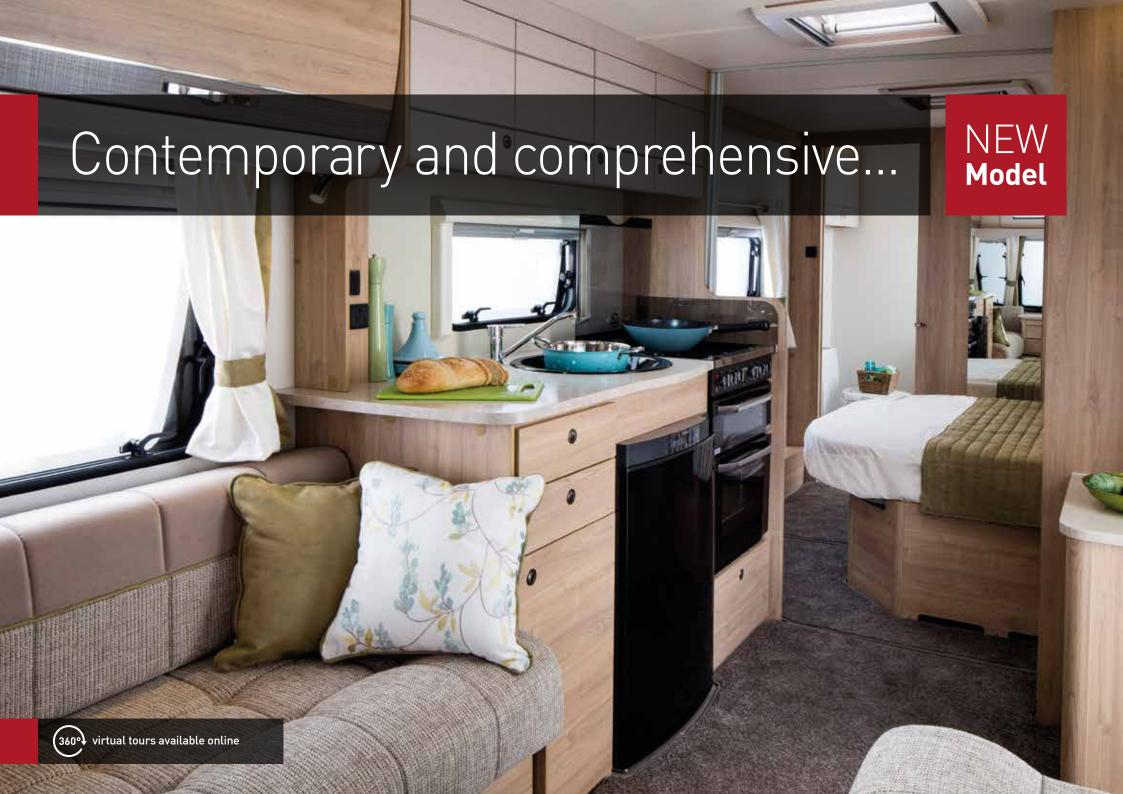
























Everything you need in a lightweight, modern and affordable caravan

The award-winning Elddis Avante is a modern and contemporary touring caravan, comprehensively providing everything you need in a lightweight and versatile range.

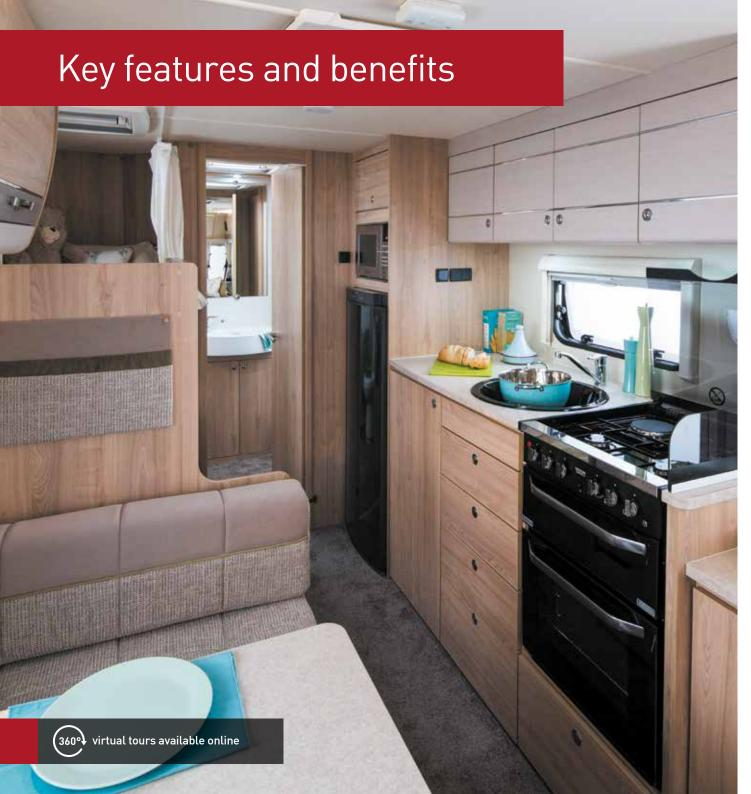
The Elddis Avante is fresh and exciting, featuring innovative and practical specification, style and unrivalled craftsmanship.

The range features totally unique layouts that you simply won't find anywhere else.

















More Space, Faster Heat Up, More Control





Key Features

- Stunning panoramic Sky-Scape sunroof giving a flood of natural light into the front dinette, with internal LED ambient lighting and pleated night blind
- AL-KO galvanised steel chassis with AL-KO AKS 3004 stabiliser and ATC Trailer Control System for smooth towing performance and exceptional stability. The AL-KO system comes with shock absorbers and receiver for optional AL-KO wheel locks, plus AL-KO Euro over-run device with 2-way assisted handbrake
- Retractable bed to 554 and 550, creating a comfortable daybed and 400mm additional floor space during the day
- Whale iVan® Touch-Screen intuitive control panel - easy to use and pre-programme, with 'at-a-glance' status reports
- Teleco Teleplus X2/39U Directional aerial
- CD Radio tuner with mp3 connectivity, USB input with charging facility and speakers
- 800W Stainless Steel microwave, fully ventilated, with microwave isolation switch
- Revolutionary 'Strong-Lite' highstrength aluminium one-piece sides. Up to 40% stronger and 30% lighter

- Black gloss enamelled Aspire Mk2 oven, grill and dual fuel hob with spark ignition and 800W electric hotplate, three gas burners with smoked glass lid
- 'Marone' craftsman built cabinetry with handcrafted dove-tailed drawers, overhead lockers with positive locking and removable shelves, contrasting two tone 'Fantasie Brushed' flush-fit kitchen units with Chrome inset detail
- Domestic style fridge freezer with large storage capacity 110L (155L large fridge freezer - Avante 636)
- Whale 4.3kW dual-fuel space-saving heating - fast, powerful and efficient, runs on gas and/or electric with quiet night-time setting - and ducted heating throughout including bathrooms
- Whale Expanse dual-fuel underslung 8L water heater
- Highflow submersible pump with Whale IC intelligent controller and inline filter - turns the pump off when the water runs out
- GRP underskin to caravan floor providing a water resistant barrier
- Fully bonded roof for additional strength
- Stylish exterior design with stonechip-resistant front panel with three opening double glazed windows
- Large acrylic gas locker door with dual gas struts and large universal gas bottle storage







Specification, layouts & key features

Layout Options



Avante 482 Single Axle | 2 berth



Avante 550 Single Axle | 4 berth



Avante 554
Single Axle | 4 berth



Avante 566
Single Axle | 6 berth



Avante 574
Single Axle | 4 berth



Avante 576
Single Axle | 6 berth



Avante 636
Twin Axle | 6 berth

Design options

Change the look and feel of your Elddis Avanté with a choice of interior furnishings.

Please refer to our website for additional options for this range www.elddis.co.uk



*Note: 'Mayfair' is not Aquaclean®











Specification

Comfort

- NEW CLASS LEADING Retractable bed to 554 and 550, creating a comfortable daybed and 400mm additional floor space during the day
- CLASS LEADING Whale 4.3kW dual-fuel space-saving heating fast, powerful and efficient, runs on gas and/ or electric with quiet night-time setting and ducted heating throughout including bathrooms
- Grade III Thermal Insulation for guaranteed all weather comfort
- NEW Stylish shaped double-glazed opening windows with night ventilation position, pleated blinds and flyscreens to all windows
- Easy clean blinds and flyscreens to all windows
- CLASS LEADING Fixed beds come with OZIO Coolsoft luxury mattress(es) for optimum comfort. This classleading mattress construction provides unbeatable support and pressure relief and its unique properties make OZIO warm in Winter and cool in Summer
- Heki tilting panoramic rooflight with pleated blind and separate flyscreen

Entertain

- NEW Teleco Teleplus X2/39U Directional aerial
- NEW CD Radio tuner with mp3 connectivity, USB input with charging facility and speakers
- **NEW** Speakers inset to front lockers for optimal audio experience
- CLASS LEADING Craftsman-built removable chest of drawers with dove-tailed joints, plus extending table, free standing table and dedicated storage
- TV points with dedicated locations for comfortable viewing (230V, 12V and aerial connection)

Wash

- Whale Expanse dual-fuel underslung 8L water heater
- CLASS LEADING Highflow submersible pump with Whale IC intelligent controller and inline filter - turns the pump off when the water runs out
- Large 'Nouveau' Bathroom sink with built in soap dish and chrome tap
- Vanity areas with LED downlighting, dedicated sockets for hairdryer and appliances (selected models)
- Thetford electric flush toilet
- Fully lined shower cubicles with domestic style shower screen
- NEW Polished chrome fittings, mixer taps and separate shower taps
- Domestic style bathroom cabinet
- **NEW** 400x400 MPK VisionStar M Pro rooflight in bathroom with flyscreen and blind

Cook

- Black gloss enamelled Aspire Mk2 oven, grill and dual fuel hob with spark ignition and 800W electric hotplate, three gas burners with smoked glass lid
- Domestic style fridge freezer with large storage capacity 110L (155L large fridge freezer Avante 636)
- 800W Stainless Steel microwave, fully ventilated, with microwave isolation switch
- Well lit kitchen work area with energy-saving LED downlights
- NEW CLASS LEADING 400x400 MPK VisionStar M Pro rooflight with flyscreen and blind
- Round, black gloss enamelled sink with inset laminated sink cover and removable drainer with dedicated storage
- Polished chrome fittings and taps
- Modern 'Mussel' kitchen splashback
- Worktop extension (selected models)

Style

- NEW CLASS LEADING Stunning panoramic Sky-Scape sunroof giving a flood of natural light into the front dinette, with internal LED ambient lighting and pleated night blind
- **NEW** Stylish new exterior design with stonechip resistant front panel, and chrome effect grab handles
- NEW CLASS LEADING Large acrylic gas locker door with dual gas struts and large universal gas bottle storage
- Exclusive 'Tardis' Sports alloy wheels
- LED Awning light above the door
- CLASS LEADING Exterior 2-part door with moulded interior liner, window, blind, flyscreen and 12.5L wastehin
- CLASS LEADING Curved ABS rear panel with streamlined integrated rear light cluster and LED high level brake light
- **NEW** Graphics
- NEW CLASS LEADING 'Marone' craftsman built cabinetry with handcrafted dove-tailed drawers, overhead lockers with positive locking and removable shelves, contrasting two tone 'Fantasie Brushed' flushfit kitchen units with Chrome inset detail
- NEW CLASS LEADING Contemporary interior design and luxurious 'Stamford' upholstery with all-new OZIO Hi-Performance, lightweight construction, with 4x coordinating scatter and 4x bolster cushions as standard
- CLASS LEADING Quality and craftsmanship in every detail, including traditional dove-tailed drawers throughout
- NEW Durable 'Mineral Crème' granite effect worktops
- NEW Removable 'Santorini' luxurious loose fit carpet
- **NEW** 'Moonrise' woodblock-effect easy clean heavyduty vinyl flooring

Safety & Security

- **NEW** CRiS security system
- High security external door locks with single key operation
- Concealed security data chip within caravan construction

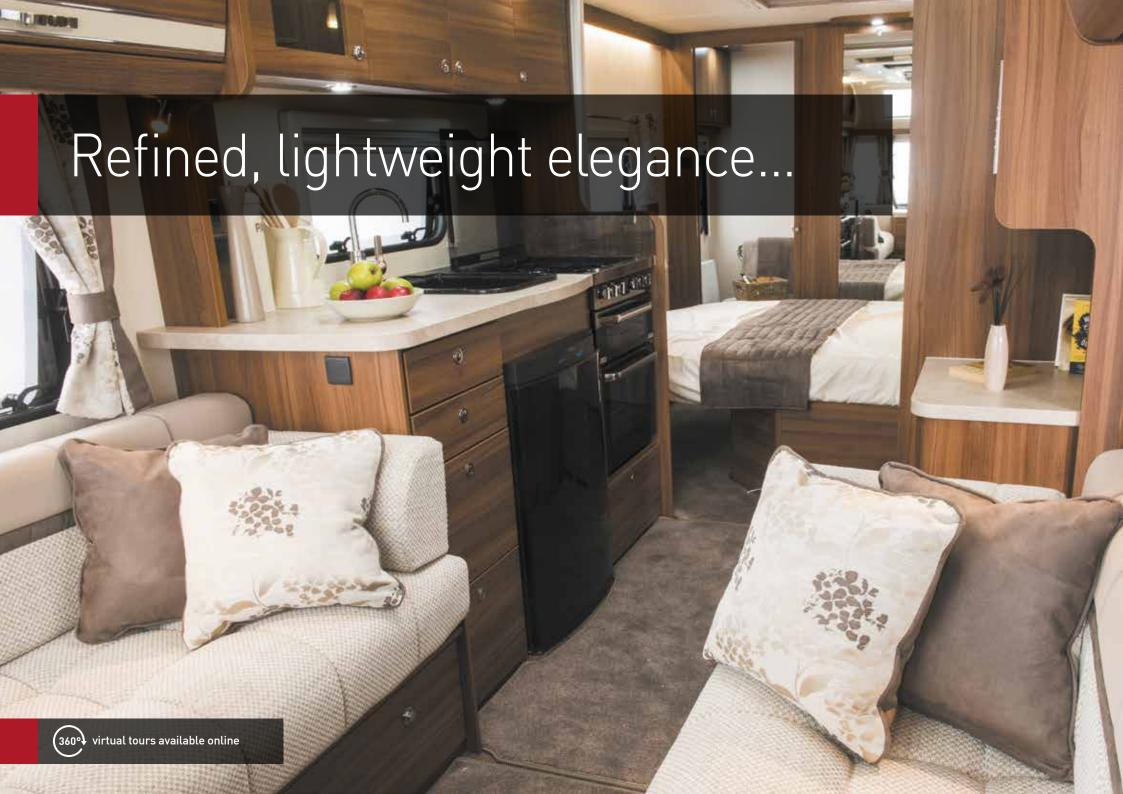
- Carbon Monoxide (CO) alarm
- Smoke alarm
- Compartment for 2 gas bottles, with fitted gas regulator
- Isolation taps for gas appliances

Practical

- AL-KO galvanised steel chassis with AL-KO AKS 3004 stabiliser and ATC Trailer Control System for smooth towing performance and exceptional stability. The AL-KO system comes with shock absorbers and receiver for optional AL-KO wheel locks, plus AL-KO Euro overrun device with 2-way assisted handbrake
- Whale iVan® Touch-Screen intuitive control panel easy to use and pre-programme, with 'at-a-glance' status reports
- CLASS LEADING GRP underskin to caravan floor providing a water resistant barrier
- CLASS LEADING Revolutionary 'Strong-Lite' highstrength aluminium one-piece sides. Up to 40% stronger and 30% lighter
- Fully bonded roof for additional strength
- Reinforced step on hitch cover making windows easier to clean
- Spare wheel and underslung carrier
- CLASS LEADING 100% LED interior lighting, saving up to 80% battery consumption
- Exclusive 'Easy Glide' bed technology for easy bed conversion
- CLASS LEADING Fully protected mains electric system with up to seven 230V sockets - more than any other caravan manufacturer
- CLASS LEADING Full depth front lockers for additional storage space
- Easy-access drop-down seat bases for bulky item storage
- **NEW** Soft-close wardrobes with up to three hanging rails (selected models)
- CLASS LEADING 'No-Screws' Fully-bonded SoLiD awning rails

and much more





Model shown: **554**







affinity



In tune with the discerning caravanner

The Elddis Affinity range from Elddis is designed to delight the most discerning of caravanners.

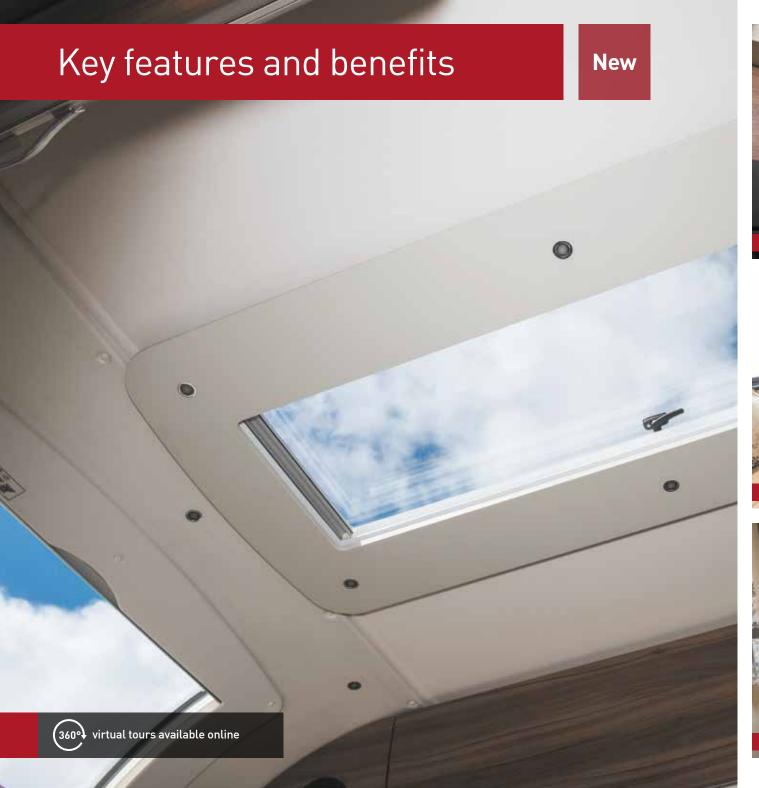
The multi-award-winning Affinity is an exciting and totally unique range of lightweight luxury touring caravans – all with Alde's central heating system, Sky-Scape panoramic sunroof - yet all weighing in at less than 1500kgs MTPLM!

Despite its light weight, the Affinity boasts an abundance of features as standard, quality craftsman-built cabinetry, and stylish detail inside and out. You can have it all ... and at a surprisingly affordable price!





















affinity Elddis

Key Features

- Stunning panoramic Sky-Scape sunroof giving a flood of natural light into the front dinette, with internal LED ambient lighting and pleated night blind
- Improved Alde 24hr multiprogrammable central and water heating system. Runs on gas, electric (up to 3.1kW) or both with new easyto-use LCD touchscreen control with night-time display setting
- AL-KO chassis with AL-KO AKS 3004 stabiliser and ATC Trailer Control System for a smooth towing performance and exceptional stability. The AL-KO system comes with shock absorbers and receiver for Diamond Standard AL-KO Secure wheel locks, plus AL-KO Euro over-run device with 2-way assisted handbrake
- Retractable bed to 554 and 550, creating a comfortable daybed and 400mm additional floor space during the day
- GRP underskin to caravan floor providing a water resistant barrier
- 1400x440 Large Heki Lux Stargazer rooflight incorporating pleated blind and flyscreen, with stylish surround and integrated downlights
- Alarm system with PIR (Passive Infra Red) and leg sensor
- Highflow submersible pump with intelligent controller and inline filter - turns the pump off when the water runs out
- Exclusive Ecocamel Orbit watersaving Halo shower head with built-in Aircore Technology

- CD Radio tuner with mp3 connectivity, USB input with charging facility and speakers
- Teleco Teleplus X2/39U Directional aerial
- External satellite point, 12V outlet with solar panel connectivity, aerial point and 230V external socket
- Large acrylic gas locker door with dual gas struts and large universal gas bottle storage
- LED awning light above door
- External gas barbecue point
- Exterior access locker doors to all models
- Curved ABS rear panel with streamlined integrated rear light cluster and LED high level brake light
- Exclusive 'Tardis' Sports alloy wheels
- Luxurious 'Reno Walnut' craftsman built cabinetry with 24mm class-leading locker construction and storage, with removable shelves and positive locking
- Quality and craftsmanship in every detail, including traditional dove-tailed drawers throughout
- Illuminated cocktail cabinet with wine bottle and glass holders
- Black gloss enamelled Aspire Mk2 oven, grill and dual fuel hob with spark ignition and 800W electric hotplate and three gas burners







Specification, layouts & key features

Layout Options



Affinity 482 Single Axle | 2 berth



Affinity 530
Single Axle | 3-4 berth (optional 4th berth lift-up bunk)



Affinity 540 Single Axle | 4 berth



Affinity 550
Single Axle | 4 berth



Affinity 554
Single Axle | 4 berth



Affinity 574
Single Axle | 4 berth

Design options

Change the look and feel of your Elddis Affinity with a choice of interior furnishings.

Please refer to our website for additional options for this range www.elddis.co.uk















Specification

Comfort

- Grade III Thermal Insulation for guaranteed all weather comfort
- CLASS LEADING Improved Alde 24hr multi-programmable central and water heating system. Runs on gas, electric (up to 3.15kW) or both with new easy-to-use LCD touchscreen control with night-time display setting
- **NEW CLASS LEADING** Retractable bed to 554 and 550. creating a comfortable daybed and 400mm additional floor space during the day
- Stylish shaped double-glazed opening windows with night ventilation position, pleated blinds and flyscreens
- CLASS LEADING Fixed beds come with OZIO Coolsoft luxury mattress(es) for optimum comfort. This classleading mattress construction provides unbeatable support and pressure relief and its unique properties make OZIO warm in Winter and cool in Summer
- NEW 1400x440 Large Heki Lux Stargazer rooflight incorporating pleated blind and flyscreen, with stylish surround and integrated downlights

Entertainment

- NEW Teleco Teleplus X2/39U Directional aerial
- External satellite point, 12V outlet with solar panel connectivity, aerial point and 230V external socket
- CD Radio tuner with mp3 connectivity, USB input with charging facility and speakers
- Illuminated cocktail cabinet with wine bottle and alass holders
- CLASS LEADING Craftsman-built removable chest of drawers with dove-tailed joints, plus extending table, free standing table and dedicated storage
- TV points with dedicated locations for comfortable viewing (230V, 12V, satellite and aerial connection)
- Speakers inset to front lockers for optimal audio experience

Wash

- CLASS LEADING Highflow submersible pump with intelligent controller and inline filter - turns the pump off when the water runs out
- CLASS LEADING Exclusive Ecocamel Orbit water-saving Halo shower head with built-in Aircore Technology
- Large 'Nouveau' bathroom sink with built in soap dish and chrome tap
- Vanity areas with LED downlighting, dedicated sockets for hairdryer and appliances (selected models)
- Thetford electric flush toilet
- Fully lined shower cubicles with domestic style shower screen
- Polished chrome fittings, mixer taps and separate
- Heated towel rail in all bathrooms with additional heating convector
- Domestic style bathroom cabinet
- NEW 400x400 MPK VisionStar M Pro rooflight in bathroom with flyscreen and blind

Cook

- Black gloss enamelled Aspire Mk2 oven, grill and dual fuel hob with spark ignition and 800W electric hotplate. three gas burners with smoked glass lid, additional oven shelf and interior light
- Designer 'Night Sky' granite effect kitchen sink with integrated drainer and chopping board
- 110L Domestic style fridge with large storage capacity and removable freezer compartment
- 800W Stainless Steel microwave, fully ventilated, with microwave isolation switch
- Dedicated cutlery tray
- External gas barbecue point
- Well lit kitchen work area with energy-saving LED downlights
- **NEW** 400x400 MPK VisionStar M Pro rooflight with flyscreen and blind
- Polished chrome fittings and taps

- Modern 'Durham Cream' kitchen splashback
- Worktop extension (selected models)

Style

- CLASS LEADING Stunning panoramic Sky-Scape sunroof giving a flood of natural light into the front dinette, with internal LED ambient lighting and pleated night blind
- CLASS LEADNG Large acrylic gas locker door with dual gas struts and large universal gas bottle storage
- CLASS LEADING Curved ABS rear panel with streamlined integrated rear light cluster and LED high level brake light
- Stylish exterior design with stonechip resistant front panel, and chrome effect grab handles
- Exclusive 'Tardis' Sports alloy wheels
- LED awning light above door
- CLASS LEADING Exterior 2-part door with moulded interior liner, window, blind, flyscreen and 12.5L wastebin
- **NEW** Graphics
- CLASS LEADING Luxurious 'Reno Walnut' craftsman built cabinetry with 24mm class-leading locker construction and storage, with removable shelves and positive locking
- NEW CLASS LEADING Sumptuous Aguaclean® 'Hydrangea' upholstery in 'Praline' with OZIO Hi-Performance, lightweight construction, with 4x coordinating scatter and 4x bolster cushions as standard
- CLASS LEADING Quality and craftsmanship in every detail, including traditional dove-tailed drawers throughout
- NEW CLASS LEADING Back-lit headboard
- · Luxurious 'Profido Chiaro' granite effect deep worktops
- **NEW** Removable 'Hamilton Twist' in Ash Grey luxurious loose fit carpet
- 'Chocolate' bamboo-effect easy clean heavy-duty vinyl flooring

Safety & Security

- Alarm system with PIR (Passive Infra Red) and leg sensor
- **NEW** CRiS security system

- High security external door locks with single key operation
- Concealed security data chip within caravan construction
- Carbon Monoxide (CO) alarm
- Smoke alarm.
- Compartment for 2 gas bottles, with fitted gas regulator
- Isolation taps for gas appliances

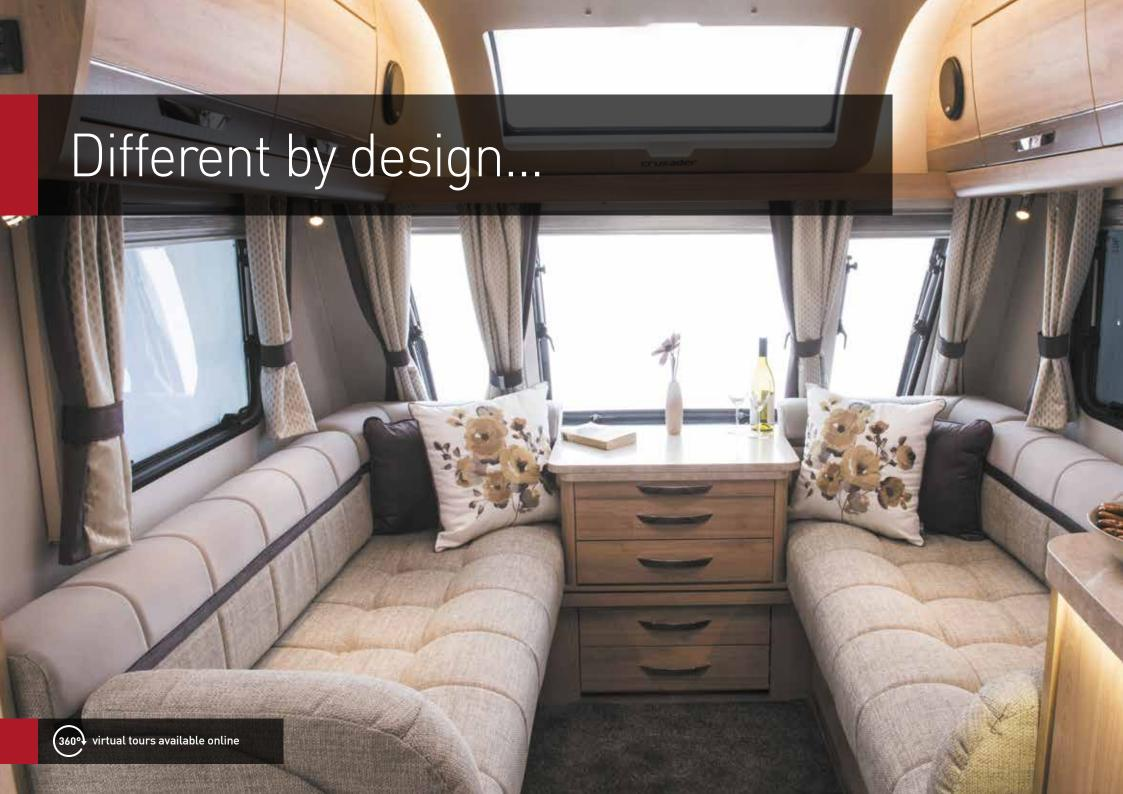
Practical

- CLASS LEADING AL-KO chassis with AL-KO AKS 3004 stabiliser and ATC Trailer Control System for a smooth towing performance and exceptional stability. The AL-KO system comes with shock absorbers and receiver for Diamond Standard AL-KO Secure wheel locks, plus AL-KO Euro over-run device with 2-way assisted handbrake
- CLASS LEADING GRP underskin to caravan floor providing a water resistant barrier
- Fully bonded roof for additional strength
- Reinforced step on hitch cover making windows easier
- Exclusive 'Easy Glide' bed technology for easy bed conversion
- CLASS LEADING 100% LED interior lighting, saving up to 80% battery consumption
- **NEW CLASS LEADING** USB charging point
- **CLASS LEADING** Fully protected mains electric system with up to seven 230V sockets - more than any other caravan manufacturer
- Spare wheel and underslung carrier
- Exterior access locker doors to all models
- Easy-access drop-down seat bases for bulky item storage
- **NEW** Soft-close wardrobes with up to three hanging rails (selected models)
- Revolutionary 'Strong-Lite' high-strength aluminium one-piece sides. Up to 40% stronger and 30% lighter
- CLASS LEADING 'No-Screws' Fully-bonded SoLiD awning rails

and much more







Model shown: Storm







Crusader Crusader



Intelligent engineering and stylish detail

The Elddis Crusader range offers 5* Luxury, with style and specification to leave the competition standing.

From the sporty, head-turning exterior to the impressive and lavish interior – no other caravan looks or feels like a Crusader.

The Crusader boasts innovation in every detail and offers unique and high level specification as standard, with space and practicality in abundance.

The Crusader's class-leading, craftsman-built cabinetry exudes grandeur, whilst maintaining its competitive lightweight edge.

This is the first and only choice for all serious caravan connoisseurs!





















© crusader

Key Features

- Revolutionary 'Strong-Lite' highstrength aluminium one-piece sides in new 'Champagne'. Up to 40% stronger and 30% lighter
- Stunning panoramic Sky-Scape sunroof giving a flood of natural light into the front dinette, incorporating Cream high gloss internal feature surround with LED lights and pleated night blind
- Improved Alde 24hr multiprogrammable central and water heating system. Runs on gas, electric (up to 3.15kW) or both with new easyto-use LCD touchscreen control with night-time display setting
- AL-KO chassis with AKS 3004 stabiliser, Euro over-run device and ATC Trailer Control System for smooth towing performance and exceptional stability. The AL-KO system comes with shock absorbers and 'Big Feet' heavy duty corner steadies as standard, plus 2-way assisted handbrake
- Sumptuous Aquaclean® Vinci upholstery with OZIO Hi-Performance, lightweight construction, with 4x co-ordinating scatter and 4x bolster cushions as standard
- AL-KO Diamond Standard Secure wheel lock (single axle models include one wheel lock, twin axle models include two wheel locks and an AL-KO side mounted jack)

- Stylish low level LED lighting
- TRACKER® Thatcham Cat 7 a pproved tracker (includes first 12 months subscription)
- Alde Load Monitor (allows you to programme the max 230V current to prevent you exceeding the site's electrical capacity)
- GRP underskin to caravan floor providing a water resistant barrier
- Exclusive Ecocamel Orbit watersaving Halo shower head with built-in Aircore Technology
- Fixed beds come with OZIO Coolsoft luxury mattress(es) for optimum comfort
- Aero Privacy flush-fit double-glazed side windows with night ventilation position, pleated blinds and flyscreens
- 40ltr Onboard water tank giving 80ltr of continuous water supply (using water source auto changeover)
- Wastemaster as standard
- Large acrylic Smokey Quartz gas locker door with dual gas struts and large universal gas bottle storage
- Exclusive 'Tardis' sports alloy wheels with white wheel spats
- Multi-speed omnivent (extracts and blows air)
- Large domestic style fridge freezer (155L Twin-Axle models and 110L Single-Axle models)







Specification, layouts & key features

Layout Options



Crusader Mistral Single Axle | 4 berth



Crusader Aurora Single Axle | 4 berth



Storm
Twin Axle | 4 berth



Crusader Supercyclone Twin Axle | 4 berth



Crusader Supersirocco Twin Axle | 4 berth



Crusader Tempest Twin Axle | 6 berth

Design options

Change the look and feel of your Elddis Crusader with a choice of interior furnishings.

Please refer to our website for additional options for this range www.elddis.co.uk















Specification

Comfort

- Grade III Thermal Insulation for guaranteed all weather comfort
- NEW CLASS LEADING Retractable bed (Storm, Mistral and Aurora) creating a comfortable daybed and 400mm additional floor space during the day
- Improved Alde 24hr multi-programmable central and water heating system. Runs on gas, electric (up to 3.15kW) or both with new easy-to-use LCD touchscreen control with night-time display setting
- Aero Privacy flush-fit double-glazed side windows with night ventilation position, pleated blinds and flyscreens
- CLASS LEADING Fixed beds come with OZIO Coolsoft luxury mattress(es) for optimum comfort. This class-leading mattress construction provides unbeatable support and pressure relief and its unique properties make OZIO warm in Winter and cool in Summer
- Large Heki tilting panoramic rooflight with pleated blind and separate flyscreen

Entertainment

- NEW Teleco Teleplus X2/39U Directional aerial
- External satellite point, 12V outlet with solar panel connectivity, aerial point and 230V external socket
- CD Radio tuner with mp3 connectivity, USB input with charging facility and speakers
- Illuminated cocktail cabinet with wine bottle and glass holders
- Craftsman-built removable chest of drawers with dove-tailed joints, plus extending table
- TV points with dedicated locations for comfortable viewing (230V, 12V, satellite and aerial connection)
- CLASS LEADING Dedicated area for Freeview/Satellite connection (box not included)
- Speakers inset to front lockers for optimal audio experience

Wash

- Heated towel rail in all bathrooms with additional heating convector
- Fully lined domestic style shower cubicles with LED lighting
- CLASS LEADING Exclusive Ecocamel Orbit water-saving Halo shower head with built-in Aircore Technology
- CLASS LEADING Highflow submersible pump with intelligent controller and inline filter - turns the pump off when the water runs out
- Large 'Contessa' Bathroom sink with built in soap dish and chrome tap
- Thetford toilet with auto-fill water system and electric flush
- Domestic style bathroom cabinet
- Full length dressing mirror (selected models)
- Polished chrome fittings, mixer taps and separate shower taps
- NEW 400x400 MPK VisionStar M Pro rooflight in bathroom with flyscreen and blind

Cook

- Multi-speed omnivent (extracts and blows air)
- Large domestic style fridge freezer (155L Twin-Axle models and 110L Single-Axle models)
- Designer 'Night Sky' granite effect kitchen sink with concealed storage, integrated drainer and chopping board
- Black gloss enamelled Aspire Mk2 oven, grill and dual fuel hob with spark ignition and 800W electric hotplate, three gas burners with smoked glass lid, additional oven shelf and interior light
- 800W Stainless Steel microwave, fully ventilated, with microwave isolation switch
- External gas barbecue point
- Worktop extension (selected models)
- Polished chrome fittings and taps
- Well lit kitchen work area with energy-saving LED downlights
- Modern 'Mussel' kitchen splashback

Style

- Stunning panoramic Sky-Scape sunroof giving a flood of natural light into the front dinette, incorporating Cream high gloss internal feature surround with LED lights and pleated night blind
- **NEW** Graphics
- Stylish exterior design with stonechip resistant front panel, and chrome effect grab handles
- CLASS LEADING Large acrylic Smokey Quartz gas locker door with dual gas struts and large universal gas bottle storage
- Exclusive 'Tardis' sports alloy wheels with white wheel spats
- LED large awning light with drip deflector above door, plus additional offside services light
- CLASS LEADING Larger 2-part entrance door, with window blind, flyscreen and 12.5Lwaste bin
- Curved ABS rear panel with streamlined integrated rear light cluster and LED high level brake light
- Three opening flush fit double glazed front windows
- NEW CLASS LEADING Contemporary 'Marone' craftsman built cabinetry with Ash Prato feature strip and inset Chrome detail, 24mm class-leading locker construction and storage, with removable shelves and positive locking. Contrasting kitchen units in 'Fantasie Brushed' with 'Ash Prato' feature strip and Chrome inset detail.
- NEW CLASS LEADING Back-lit leatherette headboard.
- **NEW** Concealed lighting under worktops
- NEW Chrome-effect curved furniture handles with positive locking
- NEW Sumptuous Aquaclean® Vinci upholstery with OZIO Hi-Performance, lightweight construction, with 4x coordinating scatter and 4x bolster cushions as standard
- CLASS LEADING Quality and craftsmanship in every detail, including traditional dove-tailed drawers throughout.
- CLASS LEADING Stylish low level LED lighting
- NEW Luxurious granite effect deep worktops in 'Mineral Crème'
- NEW Removable luxury deep-pile 'Sacramento Granite' loose fit carpet

Safety & Security

- AL-KO Diamond Standard Secure wheel lock (single axle models include one wheel lock, twin axle models include two wheel locks and an AL-KO side mounted jack)
- TRACKER® Thatcham Cat 7 approved tracker (includes first 12 months subscription)
- Alarm system with PIR (Passive Infra Red) and leg sensor
- **NEW** CRiS security system
- High security external door locks with single key operation
- Concealed security data chip within caravan construction
- Carbon Monoxide (CO) alarm
- Smoke alarm
- Illuminated compartment for 2 gas bottles, with fitted Gas auto-changeover valve and regulator
- Isolation taps for gas appliances

Practical

- CLASS LEADING AL-KO chassis with AKS 3004 stabiliser, Euro over-run device and ATC Trailer Control System for smooth towing performance and exceptional stability. The AL-KO system comes with shock absorbers and 'Big Feet' heavy duty corner steadies as standard, plus 2-way assisted handbrake
- **NEW CLASS LEADING** USB charging point
- NEW Revolutionary 'Strong-Lite' high-strength aluminium one-piece sides in new 'Champagne'. Up to 40% stronger and 30% lighter
- CLASS LEADING Alde Load Monitor
- CLASS LEADING GRP underskin to caravan floor
- Wastemaster as standard
- CLASS LEADING 'No-Screws' Fully-bonded SoLiD awning rails
- 40ltr Onboard water tank giving 80ltr of continuous water supply
- NEW Soft-close wardrobes with up to three hanging rails

and much more














































visit the **hub** at **elddis.co.uk**





Cook with Caravan Larry! When an frequent . a dish with teet deer choocode and chips! Now.







Working together with world-class suppliers to deliver world-class caravans



































Every Explorer Group caravan proudly carries the National Caravan Council (NCC) approved badge of quality. Elddis, Xplore, Compass and Buccaneer are trademarks of The Explorer Group. The Explorer Group reserves the right to, and does alter from time to time, technical specifications, prices and model improvements and conditions require, and can accept no responsibility for discrepancies between these and subsequent models shown. This brochure is for guidance purposes only. Please be sure to check our full current and technical specifications with your retailer before placing your order. Please note that Approved Retailers are not the agents of The Explorer Group. Accordingly they have no authority to bind The Explorer Group or to make any representation or undertaking whatsoever on behalf of The Explorer Group. Props shown in this brochure are for photographic purposes only, similar co-ordinating sets are available to purchase from your Explorer Group retailer. The Explorer Group products are covered against water ingress damage for 10 years from the original date of purchase of a new product. This applies to water ingress through any permanently sealed seam joints. If you purchase this vehicle as a used vehicle it may be possible to transfer the unexpired term of the warranty cover (up to a maximum of six years commencing at the original date of purchase from new). Full Terms and Conditions, including service intervals and exclusions can be found on the Elddis website www.elddis. co.uk or by telephoning The Explorer Group Customer Care Team.